Deletion Mapping of Homoeologous Group 6-Specific Wheat Expressed Sequence Tags

H. S. Randhawa,^{*,1} M. Dilbirligi,^{*,1} D. Sidhu,^{*} M. Erayman,^{*} D. Sandhu,^{*,2} S. Bondareva,^{*}
S. Chao,^{†,3} G. R. Lazo,[‡] O. D. Anderson,[‡] Miftahudin,[§] J. P. Gustafson,¹ B. Echalier,[&]
L. L. Qi,[&] B. S. Gill,[&] E. D. Akhunov,^{**} J. Dvořák,^{**} A. M. Linkiewicz,^{**,4}
A. Ratnasiri,^{**} J. Dubcovsky,^{**} C. E. Bermudez-Kandianis,^{††} R. A. Greene,^{††}
M. E. Sorrells,^{††} E. J. Conley,^{‡‡} J. A. Anderson,^{‡‡} J. H. Peng,^{§§}
N. L. V. Lapitan,^{§§} K. G. Hossain,¹¹ V. Kalavacharla,¹¹
S. F. Kianian,¹¹ M. S. Pathan,[§] H. T. Nguyen,[§]
T. R. Endo,^{&&} T. J. Close,^{***} P. E. McGuire,[†]
C. O. Qualset[†] and K. S. Gill^{*,5}

*Department of Crop and Soil Sciences, Washington State University, Pullman, Washington 99164-6420, [†]Genetic Resources Conservation Program, University of California, Davis, California 95616, [‡]USDA-ARS Western Regional Research Center, Albany, California 94710-

1105, [§]Department of Agronomy, University of Missouri, Columbia, Missouri 65211, ¹USDA-ARS Plant Genetics Research Unit,

Department of Agronomy, University of Missouri, Columbia, Missouri 65211, * Department of Plant Pathology, Wheat

Genetics Resource Center, Kansas State University, Manhattan, Kansas 66506-5502, **Department of Agronomy and

Range Science, University of California, Davis, California 95616, ⁺Department of Plant Breeding, Cornell

University, Ithaca, New York 14853, [‡]Department of Agronomy and Plant Genetics, University of

Minnesota, St Paul, Minnesota 55108, ^{§§}Department of Soil and Crop Sciences, Colorado

State University, Fort Collins, Colorado 80523-1170, "Department of Plant Sciences,

North Dakota State University, Fargo, North Dakota 58105, ^{&&}Kyoto University,

Kyoto, 606, Japan and ***Department of Botany and Plant Sciences,

University of California, Riverside, California 92521

Manuscript received December 16, 2003 Accepted for publication June 1, 2004

ABSTRACT

To localize wheat (*Triticum aestivum* L.) ESTs on chromosomes, 882 homoeologous group 6-specific ESTs were identified by physically mapping 7965 singletons from 37 cDNA libraries on 146 chromosome, arm, and sub-arm aneuploid and deletion stocks. The 882 ESTs were physically mapped to 25 regions (bins) flanked by 23 deletion breakpoints. Of the 5154 restriction fragments detected by 882 ESTs, 2043 (loci) were localized to group 6 chromosomes and 806 were mapped on other chromosome groups. The number of loci mapped was greatest on chromosome 6B and least on 6D. The 264 ESTs that detected orthologous loci on all three homoeologs using one restriction enzyme were used to construct a consensus physical map. The physical distribution of ESTs was uneven on chromosomes with a tendency toward higher densities in the distal halves of chromosome arms. About 43% of the wheat group 6 ESTs identified rice homologs upon comparisons of genome sequences. Fifty-eight percent of these ESTs were present on rice chromosome 2 and the remaining were on other rice chromosomes. Even within the group 6 bins, rice chromosomal blocks identified by 1–6 wheat ESTs were homologous to up to 11 rice chromosomes. These rice-block contigs were used to resolve the order of wheat ESTs within each bin.

COMMON wheat (*Triticum aestivum* L.) is an allohexaploid (2n = 6x = 42, AABBDD) containing three homoeologous genomes (SEARS 1954). Among

¹These authors contributed equally to this work.

 $^{2}Present$ address: Department of Agronomy, Iowa State University, Ames, IA 50014-8122.

⁴Present address: Plant Breeding and Acclimatization Institute, Radzikow 05-870 Blonie, Poland.

⁵Corresponding author: Department of Crop and Soil Sciences, 277 Johnson Hall, P.O. Box 646420, Washington State University, Pullman, WA 99164. E-mail: ksgill@wsu.edu

Genetics 168: 677-686 (October 2004)

important cereals, the wheat genome with 16,000 Mb is the largest and rice (*Oryza sativa* L.) with 415 Mb is the smallest (ARUMUGANATHAN and EARLE 1991). The wheat genome is ~100 times larger than the model plant Arabidopsis. Even in Arabidopsis only ~45% of the genome represents the gene-containing fraction that is interspersed with noncoding DNA primarily composed of retrotransposon-like repetitive sequences (BARAKAT *et al.* 1997; BENNETZEN *et al.* 1998; SIDHU and GILL 2004).

Estimates for the gene-containing fraction of the wheat genome range from 1 to 5% obtained from the available sequence data comparisons with other plant genomes to 15% by DNA reassociation kinetics experi-

³Present address: USDA-ARS Biosciences Research Laboratory, Fargo, ND 58105-5674.

ments (FLAVELL *et al.* 1974; SANDHU and GILL 2002; SIDHU and GILL 2004). Deletion mapping of ~2000 gene marker loci showed that genes on wheat chromosomes are also unevenly distributed (GILL *et al.* 1996a,b; FARIS *et al.* 2000; SANDHU *et al.* 2001; SANDHU and GILL 2002; AKHUNOV *et al.* 2003a,b). About 30% of the wheat genome appears to contain >85% of the genes (ERAY-MAN *et al.* 2004). The remaining 70% of the genome, present as large blocks interspersed by the gene-rich regions, appears to be gene empty. Therefore, targeting the expressed portion of the genome is particularly important for wheat.

Obtaining partial cDNA sequences [expressed sequence tags (ESTs)] from various developmental stages and in response to various biotic and abiotic stresses of the plant is an efficient, economical, and quick approach to target the expressed portion of any genome. About 19 million ESTs representing 600,000 unigenes from >80 organisms are available (http://www.ncbi.nlm. nih.gov; ADAMS *et al.* 1991). For wheat, >500,000 ESTs corresponding to ~22,000 unigenes have been isolated. However, the full potential of the utility of ESTs in genomics cannot be realized without revealing their physical location on chromosomes. Physical mapping of ESTs is particularly important in wheat because of the highly uneven distribution of genes on chromosomes.

Physical mapping of DNA markers is relatively easy in wheat because a wealth of aneuploid stocks is available. A complete series of nullisomic-tetrasomic (NT; a line lacking a pair of chromosomes, loss of which is compensated for by an extra pair of one of its homoeologs) and ditelosomic (DT) lines (SEARS 1954) can be used to reveal arm location of markers (ANDERSON et al. 1992). In addition, 436 chromosome deletion lines are available for the 21 wheat chromosomes that can be used for intrachromosomal mapping (ENDO and GILL 1996). These stocks have been extensively used to physically map >2000 DNA markers (WERNER et al. 1992; GILL et al. 1993; KOTA et al. 1993; HOHMANN et al. 1994; DELANEY et al. 1995a,b; MICKELSON-YOUNG et al. 1995; GILL et al. 1996a,b; FARIS et al. 2000; WENG et al. 2000; SANDHU et al. 2001; DILBIRLIGI et al. 2004; ERAYMAN et al. 2004).

A National Science Foundation-funded collaborative project was initiated with a goal to physically map 10,000 wheat unigene ESTs using the aneuploid and deletion stocks. Wheat homoeologous group 6 data are reported in this article. Similar data for the other six homoeologous groups are presented in the accompanying articles in this issue. We also report identification of rice chromosomal regions homologous to wheat group 6 chromosomes and the use of rice to reveal EST order within each wheat bin.

MATERIALS AND METHODS

Genetic stocks: Chromosome arm locations of the selected ESTs were revealed using 21 NT and 24 DT lines (SEARS 1954,

1966; SEARS and SEARS 1978). For sub-arm localization of ESTs, 101 deletion lines carrying 120 breakpoints were selected (ENDO and GILL 1996). Of these, 17 were for homoeologous group 6 that, along with 6 DT breakpoints, divided the group 6 chromosomes into 26 bins. All the aneuploid and deletion stocks used for the study were in cultivar Chinese Spring (CS) background. The deletion breakpoints were expressed as a fraction length (FL) value of the arm retained in the deletion chromosome. The stocks were provided by the Wheat Genetics Resource Center (WGRC), Kansas State University, Manhattan, KS.

EST selection: As of February 2, 2004, 8318 singletons from \sim 117,000 ESTs derived from \sim 37 cDNA libraries were mapped by the whole project. Details concerning the cDNA libraries, ESTs, and singletons are given elsewhere (http://wheat.pw.usda.gov/NSF; LAZO *et al.* 2004; ZHANG *et al.* 2004). For the analysis presented here and in the accompanying articles in this issue, the March 17, 2003, data set of 4485 mapped and verified ESTs was used. From this data set, 882 ESTs mapped to homoeologous group 6.

Deletion mapping: Genomic DNA isolation, restriction enzyme digestion, and gel-blot analysis were performed as described by SANDHU *et al.* (2001). Gel-blot analysis was performed using 15 μ g of genomic DNA digested with *Eco*RI enzyme. The NT, DT, and the deletion lines were used in a single hybridization reaction on a set of five filters. The lane order for the filters is provided at http://wheat.pw.usda.gov/NSF. Each fragment band (locus) was mapped to a chromosome region (bin) flanked by breakpoints of the largest deletion possessing the fragment and the smallest deletion lacking it. The chromosome size data of CS were taken from B. S. GILL *et al.* (1991). The number of expected loci per arm was calculated on the basis of its physical length. The mapping data along with the gel-blot analysis images are available at http://wheat.pw.usda.gov/cgi-bin/westsql/map_locus.cgi.

Consensus physical map: A consensus physical map of homoeologous group 6 chromosomes was constructed using the criteria described in GILL *et al.* (1996a,b) except that only the ESTs that detected orthologous loci on all three chromosomes were used. The breakpoints of all group 6 deletions were placed on a hypothetical chromosome drawn to scale on the basis of the mean length of group 6 chromosomes. The deletion mapping data from the three chromosomes were then combined to position each EST to the shortest possible chromosome interval. In case of a discrepancy, a location consistent with two homoeologs was used.

Wheat-rice comparisons: The 882 group 6 ESTs were compared with the rice genomic sequence using "blast" (http:// www.ncbi.nih.gov/; ALTSCHUL *et al.* 1997). A cutoff *E*-value of $E < 10^{-20}$ and sequence length >100 bases (for *E*-values $< E < 10^{-20}$) were used to identify rice homologs that were equivalent to >65% nucleotide sequence homology. Rice bacterial artificial chromosome (BAC) and P1-derived artificial chromosome (PAC) contigs (http://rgp.dna.affrc.go.jp) corresponding to each group 6 bin were identified and used to order 385 group 6 wheat ESTs.

RESULTS

Distribution of ESTs: Of the March 7, 2003 data set of 4485 mapped and verified project ESTs, 882 ESTs mapped to homoeologous group 6 chromosomes, using only the *Eco*RI enzyme. These group 6 ESTs detected 5154 restriction fragment bands, and each fragment band was considered as a locus. The NT and DT analyses mapped 2849 (55%) of these loci to specific chromosome arms. The remaining 2305 (45%) fragment bands

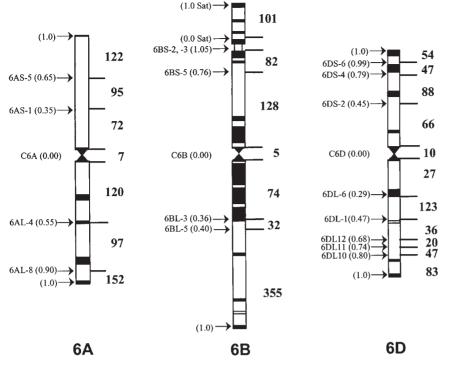


FIGURE 1.—Deletion maps of wheat chromosomes 6A, 6B, and 6D. The chromosomes are drawn to scale. Each centromere is marked by a constriction and the C-bands are shown as solid boxes. The deletion breakpoints along with fraction length (FL) are marked by arrows on the left of the chromosomes and the number of EST loci in each bin is on the right.

were not mapped, as these were monomorphic among the NT lines. The 882 ESTs, mapped on homoeologous group 6, detected 2043 loci on group 6 and 806 loci on other homoeologous groups. Among the homoeologs, chromosome 6B had the highest number of loci and 6D had the lowest. Of the 882 ESTs, 518 detected 665 loci on chromosome 6A, 601 detected 777 loci on 6B, and 488 ESTs detected 601 loci on chromosome 6D (Figure 1).

Distribution of the group 6-specific EST loci on the three homoeologous chromosomes showed that 264 EST probes detected 873 loci on all three homoeologs, 192 detected 472 on two, and the remaining 426 detected 698 loci on only one of the chromosomes (Figure 2). The number of loci mapping on the long arms was significantly higher than that on the short arms. The numbers of short-arm loci were 289, 311, and 255 for

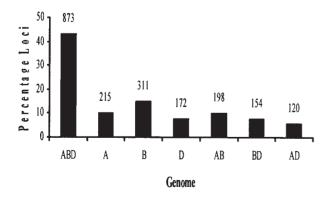


FIGURE 2.—Distribution of 2043 homoeologous group 6-specific EST loci by genome. The actual number of loci is shown at the top of each bar.

6A, 6B, and 6D, respectively, compared to 369, 461, and 336 for the long arms (Figure 3). Twenty-two loci mapped in the centromeric region, of which 7 were on 6A, 5 on 6B, and 10 on 6D (Figure 1). A comparison of these numbers with the expected number based on the physical length of the arms showed significant differences (χ^2 , P = 0.012) between the observed and the

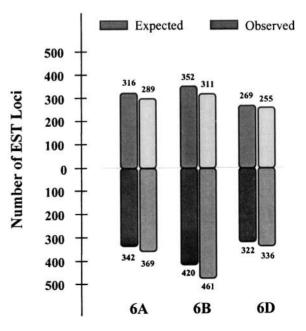


FIGURE 3.—Comparison of observed and expected numbers of homoeologous group 6-specific EST loci. The shaded and solid bars represent the short and long arms, respectively. The actual numbers are given at the top of the bars; not counted are the 22 loci that mapped to centromere bins.

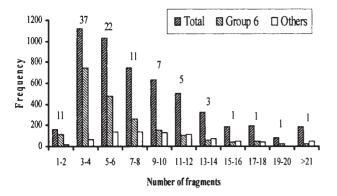


FIGURE 4.—Comparison of the frequency of the bands (fragments) detected by ESTs mapping on group 6 with that of those mapping on other wheat homoeologous groups. The percentage of ESTs detecting the number of fragments is given at the top of the bars.

expected numbers (Figure 3). In general, the observed number of loci for the short arms was lower than expected. For example, 46% of the loci were expected to be present on 6BS whereas only 40% were observed. Consequently, the long arm had $\sim 11\%$ more loci than expected. Similar observations were made for the other two chromosomes.

The distribution of ESTs was uneven along the group 6 chromosomes. Distal bins had more EST loci per unit size compared to the proximal bins (Figure 1). The bin proximal to deletion C-6DL-6 had the lowest EST density. This bin is ~1.6 μ m in length and that translates to ~106 Mb DNA (B. S. GILL *et al.* 1991). The calculated EST density based on the 27 loci mapped to the bin was ~0.25 loci/Mb. The bin distal to deletion 6DS-6 had the highest density, 16 loci/Mb, with 47 loci and a size of ~3 Mb. Similarly, EST density in the 6A bin distal to deletion 6AL-8 was 4.38 loci/Mb compared to 0.63 loci/Mb for the bin proximal to deletion 6AL-4. Detailed mapping information for all the ESTs in each group 6 bin can be accessed from the GrainGenes database website (http://wheat.pw.usda.gov/wEST).

Copy number of expressed sequences: On average, each EST detected 5.8 fragment bands with a range from 1 to 39. Frequency of loci detected by group 6 ESTs in comparison with other homoeologous groups showed that only 37% of the ESTs detected the expected 3 or 4 fragment bands (Figure 4). About 11% of the ESTs detected only 1-2 loci, suggesting deletion of homoeologous sequences. The remaining 52% of the ESTs detected 5 or more fragment bands. From the total 2849 loci, 2043 mapped to group 6 chromosomes and the remaining 806 mapped on the other chromosomes. Approximately 30% of loci were duplicated. Of these, 6% were intrachromosomal duplications and the remaining were on other chromosomes. Among the 30 intrachromosomal duplications, 15 were on opposite arms. No difference was observed among homoeologs for the rate of intrachromosomal duplications. However, >75% of

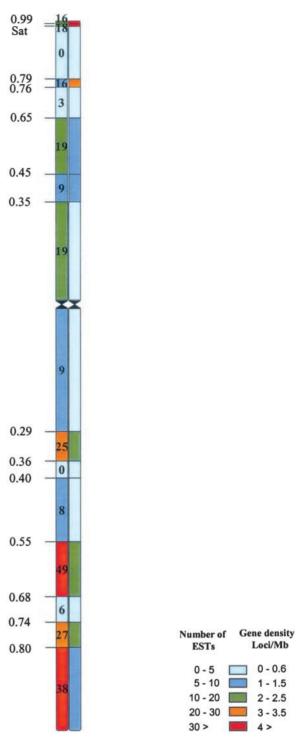


FIGURE 5.—A consensus physical map of homoeologous group 6 chromosomes. The physical map on the left was generated on the basis of the actual number of ESTs per bin, whereas the map on the right was based on EST density. Deletion breakpoints are indicated by lines and FL values on the left. The numbers in the boxes and color scheme for the left side of the consensus physical chromosome represent the number of ESTs present in that region and the right side represents the gene density based on the percentage of the chromosome arm.

these duplications were observed in the proximal 50% of the chromosomes. The proximal bins C-6AL4, C-6DS2, and C-6AS1 showed the greatest number of duplications.

Consensus physical map: The consensus physical map containing 262 ESTs is presented in Figure 5. Location of 223 ESTs was consistent among the three homoeologs (Table 1). For the remaining 39 that showed discrepancies (marked by * in Table 1), the physical location consistent with two homoeologs was used. Of the 39 ESTs with discrepant map locations among homoeologs, 21 mapped to the adjacent bins, suggesting that the discrepancy was due to FL value variation among the homoeologs. The remaining 18 ESTs mapped to nonadjacent bins, of which 13 mapped on the opposite arm.

Uneven distribution of ESTs was even more distinct on the consensus physical map. The distal 60% of the consensus map contained ~80% of the ESTs (Figure 5). The number of ESTs per bin ranged from zero (in the long-arm bin 0.36-0.40 and the short-arm bin 0.79-Sat) to 49 (in the long-arm bin 0.55-0.68). Because of significant size differences among bins, EST density was calculated per unit size. The EST density per unit chromosome length ranged from 0% in consensus regions 0.36-0.40 of the long arm and 0.79-Satellite (Sat) of the short arm to 23% in the short-arm region Sat-0.99 (Figure 5). In general, the smaller-sized bins had a higher EST density. For example, the short-arm regions Sat-0.99 and 0.99-1.00 (~3 Mb each) accounted for 20-23% of the ESTs.

Comparative mapping: To find rice regions corresponding to each of the group 6 bins, 882 group 6 ESTs were compared against the available rice sequences. At the level of stringency used for comparison, only 385 (43%) of the 882 wheat ESTs identified rice homologs; of these, 225 (58%) showed homology to rice chromosome 2, whereas the remaining 160 (42%) corresponded to regions on the other 11 rice chromosomes. The percentage of the wheat ESTs mapping on the other rice chromosomes ranged from 1.3% on chromosome 11 to 8.3% on chromosome 3. With a mean of 6.5, the number of rice chromosomes represented in each wheat bin ranged from 1 (in the long-arm bin 0.36–0.40) to 11 (in the long-arm bin 0.80–1.00) (Figure 6). Within each wheat bin, rice chromosomes other than chromosome 2 were identified by ESTs ranging from 1 to 6 with an average of 2.7. However, chromosome-specific rice contigs corresponding to each wheat bin were discontinuous as homologs were not present for all BACs/PACs present in rice contigs.

To examine differences among wheat bins for rice homology, the number of ESTs per consensus region (Figure 6, blue bar chart) was compared with that of ESTs showing homology to rice sequence (Figure 6, red bar chart). The width of the blue bar chart was drawn to scale on the basis of the location of 225 ESTs that were present on the consensus physical map. The width of the red bar chart was drawn to scale using 385 ESTs that identified rice homologs. Significant differences were observed among the wheat bins for their homology to rice. For example, wheat regions 0.29–0.36 and 0.55–0.68 on the long arm and 0.76–0.79 on the short arm showed the highest levels of homology with the rice chromosomes (Figure 6). On the other hand, the long-arm regions 0.36–0.40 and 0.68–0.74 and short-arm region 0.79–Sat possessed the least homology. Wheat ESTs mapping on all homoeologs identified rice homologs more frequently than others did. Of the 262 ESTs present on the consensus map, 143 (54%) detected rice homologs compared to 39% for the remaining ESTs.

Rice BAC/PAC contigs corresponding to each of the group 6 bins were used for intrabin ordering of ESTs (Table 1). The order of the 385 wheat ESTs present in the 16 bins of the consensus map was revealed using rice sequences. Of these, 219 were homologous to rice chromosome 2, 32 to chromosome 3, 17 to chromosome 1, and the remaining were homologous to other rice chromosomes.

DISCUSSION

Major cereal crops including wheat (*T. aestivum* L.), maize (Zea mays L.), barley (Hordeum vulgare L.), and rice (O. sativa L.) belong to the grass family Poaceae. Comparisons of genetic maps and DNA sequences have suggested that these grass genomes originated from a common ancestor 50–60 million years ago (BENNETZEN and FREELING 1993; KELLOGG 1998) and have similar gene composition and colinearity (AHN and TANKSLEY 1993; AHN et al. 1993). The number of functional genes in these crop plants is not known. The number of genes in rice estimated from genome sequence analysis ranges from 32,000 to 50,000 (GOFF et al. 2002). In hexaploid wheat, the gene number estimates range from 75,000 to 150,000, or ~10,000-20,000 gene loci per homoeologous group (SIDHU and GILL 2004). Here we report physical mapping of ≥ 2000 loci (10–20% of the total) for wheat homoeologous group 6. We also show the general distribution of genes on the chromosomes.

Deletion mapping revealed significant differences among group 6 homoeologs for the number of loci. The comparison between the expected and observed numbers of loci indicated that the number of loci is not always proportional of the size of the chromosome arm. Maximum number was observed for the 6B and minimum for 6D. This difference may partly be due to the variable sizes of the homoeologs, which are predicted to be 863, 673, and 667 Mb for 6B, 6D, and 6A, respectively (B. S. GILL *et al.* 1991). Another factor explaining this difference may be the number of duplicated loci that may differ among homoeologs.

Dramatic differences were observed for the number of loci per bin. These differences were more pronounced on the consensus physical map mainly because there

comparison
AC/PAC
C/P
BAC
m rice
rom
df
determine
map (
physical
6]
group
on
mapped
ESTs
neat
M
of.
Drder
0

TABLE 1

F	i I	
	0.80-1.00	BG313802 BF485033 BE485033 BE493221 BE493225 BE494057 BE498984 BE51777 BE48889894 BE51777 BE74882 BE518379 BE542865 BE42865 BE42865 BE42865 BE42865 BE42869 BE442865 BE42869 BE42869 BE42869 BE42869 BE42869 BE43564 BE4039564 BE4039563 BE433935 BE433935 BE433935 BE43363 BE43363 BE43363 BE43363 BE43363 BE43363 BE43363 BE43363 BE43363 BE43363 BE43363 BE43363 BE43363 BE43363 BE43363 BE43363 BE43363 BE43363 BE43363 BE43363 BE43363 BE43363 BE43363 BE43363 BE43363 BE43363 BE43363 BE43363 BE43363 BE43363 BE43363 BE43363 BE43363 BE43363 BE43363 BE43363 BE43363 BE43363 BE43363 BE43363 BE43363 BE43363 BE43363 BE43363 BE43363 BE43363 BE43363 BE43363 BE43363 BE43363 BE43363 BE43363 BE43363 BE43363 BE43363 BE43363 BE43363 BE43363 BE43363 BE43363 BE43363 BE43363 BE43363 BE43363 BE43363 BE43363 BE43363 BE43363 BE43363 BE43363 BE43363 BE43363 BE43363 BE43363 BE43363 BE43363 BE43363 BE43363 BE43363 BE43363 BE43363 BE43363 BE43363 BE43363 BE43363 BE43363 BE43363 BE43363 BE43363 BE43363 BE43363 BE43363 BE43363 BE43363 BE43363 BE43363 BE43363 BE43363 BE43363 BE43363 BE43363 BE43363 BE43363 BE43363 BE43363 BE43363 BE43363 BE43363 BE43363 BE43363 BE43363 BE43363 BE43363 BE43363 BE43363 BE43363 BE43363 BE43363 BE43363 BE43363 BE43363 BE43363 BE43363 BE43363 BE43363 BE43363 BE43363 BE43363 BE43363 BE43363 BE43363 BE43363 BE43363 BE43363 BE43363 BE43363 BE43363 BE43363 BE43363 BE43363 BE43363 BE43363 BE43363 BE43363 BE43363 BE43363 BE43363 BE43363 BE43363 BE43363 BE43363 BE43363 BE43363 BE43363 BE43363 BE43363 BE43363 BE43363 BE43363 BE43363 BE43363 BE43363 BE43363 BE43363 BE43363 BE43363 BE43363 BE43363 BE43363 BE43363 BE43363 BE43363 BE43363 BE43363 BE43363 BE43363 BE43363 BE43363 BE43363 BE43363 BE43363 BE43363 BE43363 BE43363 BE43363 BE43363 BE43363 BE43363 BE43363 BE43363 BE43363 BE43363 BE43363 BE43363 BE43363 BE43363 BE43363 BE43363 BE43363 BE43363 BE43363 BE43363 BE43363 BE43363 BE43363 BE43363 BE43363 BE43363 BE43363 BE43363 BE43363 BE43363 BE43363 BE43363 BE43363 BE43363 BE43363 BE43363 BE43363 BE43363 BE43363 BE43363 BE4336353
	0.74-0.80	BF202810 BE490152* BC263703* BF483564 BE42605 BE42605 BE425165 BE405465 BE405465 BE405165 BE405165 BE405165 BE405163 BE498092 BE498092 BE498092 BE403154 BE4980912 BE403154 BE403154 BE403154 BE403154 BE403154 BE403154 BE403154 BE44672 BE44672 BE44672 BE44672 BE44672 BE44672 BE44672 BE44672 BE44672 BE44672 BE44672 BE44672 BE44672 BE44672 BE44672 BE44672 BE44672 BE44672 BE44672 BE44672 BE44672 BE44672 BE44672 BE44672 BE44672 BE44672 BE44672 BE44672 BE44672 BE44672 BE44672 BE44672 BE44672 BE44672 BE44672 BE44672 BE44672 BE44672 BE44672 BE44672 BE44672 BE44672 BE44672 BE44672 BE44672 BE44672 BE44672 BE44672 BE44672 BE44672 BE446726 BE44672 BE44672 BE44672 BE44672 BE44672 BE44672 BE44672 BE44672 BE44672 BE44672 BE44672 BE44672 BE44672 BE44672 BE44672 BE44672 BE44672 BE44672 BE44672 BE44672 BE44672 BE44672 BE44672 BE44672 BE44672 BE44672 BE44672 BE44672 BE44672 BE44672 BE44672 BE44672 BE44672 BE44672 BE44672 BE44672 BE44672 BE44672 BE44672 BE44672 BE44672 BE44672 BE44672 BE44672 BE44672 BE44672 BE44672 BE44672 BE44672 BE44672 BE44672 BE44672 BE44672 BE44672 BE44672 BE44672 BE44672 BE44672 BE44672 BE44672 BE44672 BE44672 BE44672 BE44672 BE44672 BE44672 BE44672 BE44672 BE44672 BE44672 BE44672 BE44672 BE44672 BE44672 BE44672 BE44672 BE44672 BE44672 BE44672 BE44672 BE44672 BE44672 BE44672 BE44672 BE44672 BE44672 BE44672 BE44672 BE44672 BE44672 BE44672 BE44672 BE44672 BE44672 BE44672 BE44672 BE44672 BE44672 BE44672 BE466754 BE466754 BE466754 BE466754 BE466754 BE466754 BE466754 BE466754 BE466754 BE466754 BE466754 BE466754 BE466754 BE466754 BE466754 BE466754 BE466754 BE466754 BE466754 BE466754 BE466754 BE466754 BE466754 BE466754 BE466754 BE466754 BE466754 BE466754 BE466754 BE466754 BE466754 BE466754 BE466754 BE466754 BE466754 BE466754 BE466754 BE466754 BE466754 BE466754 BE466754 BE466754 BE466754 BE46754 BE46754 BE46754 BE46754 BE46754 BE46754 BE46754 BE46754 BE46754 BE46754 BE46754 BE46754 BE46754 BE46754 BE46754 BE46754 BE46754 BE46754 BE46754 BE46754 BE46754 BE467544 BE46754454 BE46754454 BE467544 BE467544 BE467544 BE4675
	0.68-0.74	BF483643 BF202810 BF482687 BE490152 BE490200 BG263703 BM/138382 BF483564 BE490226 BE442605 BE637570 BF293956 BE637570 BF293956 BE498202 BE498303 BE495143 BE498303 BE495143 BE498313 BE498312 BE498312 BE498612 BE498612 BE494036 BE494036 BE494036 BE494036 BE494036 BE494036 BE494036 BE494036 BE494036 BE494036 BE494036 BE494036 BE494036 BE494036 BE494036 BE496033 BE496033 BE496033 BE496033 BE496033 BE496033 BE496033 BE496033 BE496033 BE496033 BE496033 BE496033 BE496033 BE496033 BE496033 BE496033 BE496033 BE49604504
m bins	0.55-0.68 0.68-0.74	BF484678 BE495016 BE405016 BE445011 BE590521 BE590521 BE591696 BF591730 BE43173 BE490512 BE491342 BE49263 BE493263 BE493263 BE493577 BE493577 BE493577 BE493577 BE493573 BE493573 BE493573 BE493573 BE4986374<
Long-arm bins	0.40-0.55	*
	0.29-0.36 0.36-0.40 0.40-0.55	BF#29374 BE#29374 BE490777 BE591279 BE493784 BF472980 BF472980 BF46439 BF46439 BF203329 BE4336841 BF203329 BF203329 BF203329 BF43191 BE431910 BE4313765 BE4313765 BE431910 BE431911 BE431911 BE431911 BE499625 BE443191 BE499625 BE443191 BE499625 BE443191 BE443191 BE443191 BE443191 BE443191 BE443191 BE443191 BE443191 BE443191 BE443191 BE443191 BE443191 BE443191 BE443191 BE443191 BE443191 BE443191 BE443191 BE443191 BE443191 BE443191 BE443191 BE443191 BE443191 BE443191 BE443191 BE443191 BE443191 BE443191 BE443191 BE443191 BE443191 BE443191 BE443191 BE443191 BE443191 BE443191 BE443191 BE443191 BE443191 BE443191 BE443191 BE443191 BE443191 BE443191 BE443191 BE443191 BE443191 BE443191 BE443191 BE443191 BE443191 BE443191 BE443191 BE443191 BE443191 BE443191 BE443191 BE443191 BE443191 BE443191 BE443191 BE443191 BE443191 BE443191 BE443191 BE443191 BE443191 BE443191 BE443191 BE443191 BE443191 BE443191 BE443191 BE443191 BE443191 BE443191 BE443191 BE443191 BE443191 BE443191 BE443191 BE443191 BE443191 BE443191 BE443191 BE443191 BE443191 BE443191 BE443191 BE443191 BE443191 BE443191 BE443191 BE443191 BE443191 BE443191 BE443191 BE443191 BE443191 BE443191 BE443191 BE443191 BE443191 BE443191 BE443191 BE443191 BE443191 BE443191 BE443191 BE443191 BE443191 BE443191 BE443191 BE443191 BE443191 BE443191 BE443191 BE443191 BE443191 BE443191 BE443191 BE443191 BE443191 BE443191 BE443191 BE443191 BE443191 BE443191 BE443191 BE443191 BE443191 BE443191 BE443191 BE443191 BE443191 BE443191 BE443191 BE443191 BE443191 BE443191 BE443191 BE443191 BE443191 BE443191 BE443191 BE443191 BE443191 BE443191 BE443191 BE443191 BE443191 BE443191 BE443191 BE443191 BE443191 BE443191 BE443191 BE443191 BE443191 BE443191 BE443191 BE443191 BE443191 BE443191 BE443191 BE443191 BE443191 BE443191 BE443191 BE443191 BE443191 BE443191 BE443191 BE443191 BE443191 BE443191 BE443191 BE443191 BE443191 BE443191 BE443191 BE443191 BE443191 BE443191 BE443191 BE443191 BE443191 BE443191 BE443191 BE443191 BE443191 BE443191 BE443191 BE443191 BE443191 BE443191 BE443191 BE443191 BE443191 BE4
	0.29-0.36	BE424119 BF202312 BE423441 BE40523 BE538038 BE505523 BE505523 BE505523 BE5405523 BE5405128 BE449123 BE449123 BE44912915 BE492566 BE4925667 BE4925667 BE4925667 BE4925694 BE4925694 BE4925694 BE492949 BE492949 BE493311 BE403341 BE403341 BE403341 BE403341 BE403354 BE403354 BE403354 BE403354 BE403354 BE403354 BE403354 BE403354 BE403354 BE403354 BE403354 BE403354 BE403354 BE403354 BE403354 BE403354 BE403354 BE403354 BE403354 BE403354 BE403354 BE403354 BE403354 BE403354 BE403354 BE403354 BE403354 BE403354 BE403354 BE403354 BE403354 BE403354 BE403354 BE403354 BE403354 BE403354 BE403354 BE403354 BE403354 BE403354 BE403354 BE403354 BE403354 BE403354 BE403354 BE403354 BE403354 BE403354 BE403354 BE403354 BE403354 BE403354 BE403354 BE403354 BE403354 BE403354 BE403354 BE403354 BE403354 BE403354 BE403354 BE403354 BE403354 BE403354 BE403354 BE403354 BE403354 BE403354 BE403354 BE403354 BE403354 BE403354 BE403354 BE403354 BE403354 BE403354 BE403354 BE403354 BE403354 BE403354 BE403354 BE403354 BE403354 BE403354 BE403354 BE403354 BE403354 BE403354 BE403354 BE403354 BE403354 BE403354 BE403354 BE403354 BE403354 BE403354 BE403354 BE403354 BE403354 BE403354 BE403354 BE403354 BE403354 BE403354 BE403354 BE403354 BE403354 BE403354 BE403354 BE403354 BE403354 BE403354 BE403354 BE403354 BE403354 BE403354 BE403354 BE403354 BE403354 BE403354 BE403354 BE403354 BE403354 BE403354 BE403354 BE403354 BE403354 BE403354 BE403354 BE403354 BE403354 BE403354 BE403354 BE403354 BE403354 BE403354 BE403354 BE403354 BE403354 BE403354 BE403354 BE403354 BE403354 BE403354 BE403354 BE403354 BE403354 BE403354 BE403354 BE403354 BE403354 BE403354 BE403354 BE403354 BE403354 BE403354 BE403354 BE403354 BE403354 BE403354 BE403354 BE403354 BE403354 BE403354 BE403354 BE403354 BE403354 BE403354 BE403354 BE403354 BE403354 BE403354 BE403354 BE403354 BE403354 BE403354 BE403554 BE403556 BE403556 BE403556 BE403556 BE403556 BE403556 BE403556 BE403556 BE403556 BE403556 BE403556 BE403556 BE403556 BE403556 BE403556 BE40355656 BE40355656 BE403556565565655656556565565655565655565565
	0.0-0.29	BE443164 BE637333 BE518064 BE489789 BM134356 BE498905 BE444313 BE444313 BE444313 BE444313 BE444313 BE444313 BE444313 BE444313 BE444530* BF44530* BF44530* BF44530* BF44530*
	C	
	0.0-0.35	BG606725 BE518418 BF502721 BG312637 BE445667 BF45667 BF45667 BF426874 BF426874 BF426814 BE403510 BE403510 BE403510 BE403510 BE403510 BE403510 BE40363 BE4933510 BE4933510 BE495888 BE495888 BE4956888 BE4956888 BE495474 BE4051958 BE4051958 BE4051958 BE4051958 BE4051958 BE4051958 BE4051958 BE4051958 BE4051958 BE4051958 BE4051958 BE4051958 BE4051958 BE4051958 BE4051958 BE4051958 BE4051958 BE4051958 BE4051958 BE4051958 BE4051958 BE4051958 BE4051958 BE4051958 BE4051958 BE4051958 BE4051958 BE4051958 BE4051958 BE4051958 BE4051958 BE4051958 BE4051958 BE4051958 BE4051958 BE4051958 BE4051958 BE4051958 BE4051958 BE4051958 BE4051958 BE4051958 BE4051958 BE4053033 BE4053033 BE4053033 BE4053033 BE4053033 BE4053033 BE4053033 BE4053033 BE4053033 BE4053033 BE4053033 BE4053033 BE4053033 BE4053033 BE4053033 BE4053033 BE4053033 BE4053033 BE4053033 BE4053033 BE4053033 BE4053033 BE4053033 BE4053033 BE40553033 BE40553033 BE40553033 BE40553033 BE40553033 BE40553033 BE40553033 BE4055303 BE4055303 BE4055303 BE4055303 BE4055303 BE405530 BE4055303 BE405530 BE4055303 BE4055303 BE405530 BE405533 BE405533 BE405533 BE405533 BE405533 BE405533 BE405533 BE405533 BE405533 BE405533 BE405533 BE405533 BE405533 BE405533 BE405533 BE405533 BE405533 BE405533 BE405533 BE405533 BE405533 BE405533 BE405533 BE405533 BE405533 BE4055333 BE4055333 BE4055333 BE4055333 BE4055333 BE4055333 BE4055333 BE4055333 BE4055333 BE4055333 BE4055333 BE4055333 BE4055333 BE4055333 BE4055333 BE4055333 BE4055333 BE4055333 BE40553333 BE4055333 BE4055333 BE4055333 BE4055333 BE405533333 BE4055333 BE4055333 BE405533 BE405533 BE405533 BE405533 BE405533 BE405533 BE405533 BE405533 BE405533 BE405533 BE405533 BE405533 BE405533 BE405533 BE405533 BE405533 BE405533 BE405533 BE405533 BE405533 BE405533 BE405533 BE405533 BE4055333 BE4055333 BE40553333 BE4055333 BE4055333 BE405533 BE405533 BE4055333 BE4055333 BE4055333 BE4055333 BE4055333 BE4055333 BE4055333 BE4055333 BE40553333 BE40553333 BE40553333 BE4055333 BE4055333 BE4055333 BE40553333333 BE40553333 BE4055333 BE405533333333 BE40553333 BE40553
	0.35-0.45	BE426401 BF482663 BE443016 BE42653 BE443113 BE426591 BE4373139 BE4373139 BF473139 BF473139 BF473139 BF473139 BF428905
	0.65-0.76 0.45-0.65	BE446568 BE49423 BE499423 BE499423 BE498648 BE445603 BE445603 BE4487501 BE4452014 BE445201 BE445256 BF291478 BE446153 BE446153 BE446153 BE446153 BE446153 BE498888 BC77604 BB271409 BB27166641 BE404531 BE404531 BE40657 BE44651 BE404532 BE406557 BE406557 BE406557 BE406557 BE406557 BE406557 BE406557 BE406557 BE406557 BE406557 BE406557 BE406557 BE406557 BE406557 BE406557 BE406557 BE406557 BE406557 BE406557 BE406557 BE406557 BE406557 BE406557 BE406557 BE406557 BE406557 BE406557 BE406557 BE406557 BE406557 BE406557 BE406557 BE406557 BE406557 BE406557 BE406557 BE406557 BE406557 BE406557 BE406557 BE406557 BE406557 BE406557 BE406557 BE406557 BE406557 BE406557 BE406557 BE406557 BE406557 BE406557 BE506552337 BE506552337 BE506552337 BE506552337 BE506552337 BE506552337 BE506552337 BE506552337 BE506552337 BE506552337 BE506552337 BE506552337 BE506552337 BE506552333 BF506552333 BF506557 BE506557 BE506557 BE506557 BE506557 BE506557 BE506557 BE506557 BE506557 BE506557 BE506557 BE506557 BE506557 BE506557 BE506557 BE506557 BE506557 BE506557 BE506557 BE506557 BE506557 BE506557 BE506557 BE506557 BE506557 BE506557 BE506557 BE506557 BE506557 BE506557 BE506557 BE506557 BE506557 BE506557 BE506557 BE506557 BE506557 BE506557 BE506557 BE506557 BE506557 BE506557 BE506557 BE506557 BE506557 BE506557 BE506557 BE506557 BE506557 BE506557 BE506557 BE506557 BE506557 BE506557 BE506557 BE506557 BE506557 BE506557 BE506557 BE506557 BE506557 BE506557 BE506557 BE506557 BE506557 BE506557 BE506557 BE506557 BE506557 BE506557 BE506557 BE506557 BE506557 BE506557 BE506557 BE506557 BE506557 BE506557 BE506557 BE506557 BE506557 BE506557 BE506557 BE506557 BE506557 BE506557 BE506557 BE506557 BE506557 BE506557 BE506557 BE506557 BE506557 BE506557 BE506557 BE506557 BE506557 BE506557 BE506557 BE506557 BE506557 BE506557 BE506557 BE506557 BE506557 BE506557 BE506557 BE506557 BE506557 BE506557 BE506557 BE506557 BE506557 BE506557 BE506557 BE506557 BE506557 BE506557 BE506557 BE506557 BE506557 BE506557 BE506557 BE506557 BE506557 BE506557 BE506557 BE506557 BE506557 BE506557 BE5
Short-arm bins		BF429432 BE426819 BE497808 BE497808 BE493679 BE493679 BE405089 BE405089 BE405089 BE425932*
Short-a	0.76-0.79	BF291990 BE500816 BE443439 BF474168 BF474168 BE443401 BE443401 BE43884 BE43401 BE42500 BF474461 BF474461 BF474461 BF474461 BF474461 BF424039 BF472403 BF472403 BF472403 BF472403 BF472403 BF4723358 BF472403 BF4723358 BF473555 BF29206 BF145263 BF145555 BF79200 BF493333 BF47324 BF493655 BF493655 BF493655 BF493655 BF493655 BF493655 BF493655 BF493655 BF493655 BF493655 BF493655 BF493655 BF493655 BF493655 BF493655 BF493655 BF493655 BF493655 BF493655 BF493655 BF493655 BF493655 BF493655 BF493655 BF493655 BF493655 BF493655 BF493655 BF493655 BF493655 BF4936555 BF4936555 BF4936555 BF4936555 BF4936555 BF493655 BF493655 BF493655 BF493655 BF493655 BF4936555 BF4936555 BF4936555 BF4936555 BF49365555 BF4936555 BF4936555 BF4936555 BF4936555 BF4936555 BF49365555 BF49365555 BF4936555 BF4936555 BF49365555 BF493655555 BF49365555 BF4936555 BF4936555 BF493655555 BF49365555 BF4936555 BF4936555 BF4936555 BF4936555555 BF49365555 BF4936555 BF4936555 BF4936555 BF49365555 BF49365555 BF49365555 BF49365555 BF493655555 BF49365555 BF4936555 BF4936555 BF4936555 BF49365555 BF49365555 BF49365555 BF4936555 BF49365555 BF49365555 BF49365555 BF49365555 BF49365555 BF493655555 BF49365555 BF49365555 BF4936555555 BF49365555 BF49365555 BF4936555555555 BF4936555555555555555555555555555555555555
	0.79-Sat	
	Sat-0.99	BE591939 BE499467 BE500768 BE500768 BE510768 BE517715 BE517715 BE517715 BE5913 BE495913 BE495913 BE495913 BE445953 BE49501597 BE495055 BE497450 BE497450 BE497450 BE497450 BE497450 BE497450 BE497450 BE497450 BE497450 BE497450 BE497450 BE497450 BE497450 BE497428 BE497428 BE497428 BE497428 BE497428 BE497428 BE497428 BE497428 BE497428 BE497428 BE497428 BE497428 BE497428 BE497428 BE497428 BE497428 BE497428 BE497428 BE497428 BE497428 BE497428 BE497428 BF145253 BE497428 BF145253 BF145253 BF145253 BF145253 BF145253 BF145253 BF145253 BF145253 BF145253 BF145253 BF145253 BF145253 BF145253 BF145253 BF145253 BF145253 BF145253 BF145253 BF145253 BF145253 BF145253 BF145253 BF145253 BF145253 BF145253 BF145253 BF145253 BF145253 BF145253 BF145253 BF145253 BF145253 BF145253 BF145253 BF145253 BF145253 BF145253 BF145253 BF145253 BF145253 BF145253 BF145253 BF145253 BF145253 BF145253 BF145253 BF145253 BF145253 BF145253 BF145253 BF145253 BF145253 BF145253 BF145253 BF145253 BF145253 BF145253 BF145253 BF145253 BF145253 BF145253 BF145253 BF145253 BF145253 BF145253 BF145253 BF145253 BF145253 BF145253 BF145253 BF145253 BF145253 BF145253 BF145253 BF145253 BF145253 BF145253 BF145253 BF145253 BF145253 BF145253 BF145253 BF145253 BF145253 BF145253 BF145253 BF145253 BF145253 BF145253 BF145253 BF145253 BF145253 BF145253 BF145253 BF145253 BF145253 BF145253 BF145253 BF145253 BF145253 BF145253 BF145253 BF145253 BF145253 BF145253 BF145253 BF145253 BF145253 BF145253 BF145253 BF145253 BF145253 BF145253 BF145253 BF145253 BF145253 BF145253 BF145253 BF145253 BF145253 BF145253 BF145253 BF145253 BF145253 BF145253 BF145253 BF145253 BF145253 BF145253 BF145253 BF145253 BF145253 BF145253 BF145253 BF145253 BF145253 BF145253 BF145253 BF145253 BF145253 BF145253 BF145253 BF145253 BF145253 BF145253 BF145253 BF145253 BF145253 BF145253 BF145253 BF145253 BF145253 BF145253 BF145253 BF145253 BF145253 BF145253 BF145253 BF145253 BF145253 BF145253 BF145553 BF1455553 BF14555555555555555555555555555555555555
	0.99-1.00	BE403550 BE403550 BE496826 BE496826 BE496826 BE406947 BE405217 BE495217 BE606522 BE606522 BE500191 BE4901300 BE4901300 BE4901300 BE4901300 BE4901300 BE4901300 BE4901300 BE4901300 BE4901300 BE4901300 BE4901300 BE4901300 BE4901300 BE4901300 BE4901300 BE4901300 BE4901300 BE4901300 BE4901300 BE4901300 BE4901300 BE4901300 BE4901300 BE4901300 BE4901300 BE4901300 BE4901300 BE4901300 BE4901300 BE4901300 BE4901300 BE4901300 BE4901300 BE4901300 BE4901300 BE4901300 BE4901300 BE4901300 BE4901300 BE490327551 BE4901300 BE490327551 BE490327551 BE490327551 BE490327551 BE490327551 BE490327551 BE490327551 BE490327551 BE490327551 BE490327551 BE490327551 BE490327551 BE490327551 BE490327551 BE490327551 BE490327551 BE490327551 BE490327551 BE490327551 BE490327551 BE490327551 BE490327551 BE490327551 BE490327551 BE490327551 BE490327551 BE490327551 BE49035275551 BE49035275551 BE49035275551 BE49035275551 BE49035275551 BE49035275551 BE49035275551 BE26023575551 BE26023575551 BE26023575551 BE26023575551 BE26023551 BE26023551 BE26023551 BE26023551 BE26023551 BE26023551 BE26023551 BE26023551 BE26023551 BE26023551 BE26023551 BE26023551 BE26023551 BE26023551 BE26023551 BE26023551 BE26023551 BE26023551 BE26023551 BE26023551 BE26023551 BE26023551 BE26023551 BE26023551 BE26023551 BE26023551 BE26023551 BE26023551 BE26023551 BE26023551 BE26023551 BE26023551 BE26023551 BE26023551 BE26023551 BE26023551 BE26023551 BE26023551 BE26023551 BE26023551 BE26023551 BE26023551 BE26023551 BE26023551 BE26023551 BE26023551 BE26023551 BE26023551 BE26023551 BE26055551 BE26023551 BE26023551 BE26023551 BE26023551 BE26023551 BE26023551 BE26023552 BE26023551 BE26023551 BE26023551 BE260235551 BE260235551 BE2602355551 BE2602355555555555555555555555555555555555

(continued)

	BE498656 BE591173	BE497099	BE445453	BE404596	BE426174*	BE444279 RF490704*	BE493901	BE498246	BE604412	BE606787 RE606787	BF199788	BF291502	BF292989	BF429057	BF473689	BF482380	BG274650	BG60/52/												
	BE490368 BE404385 BE442600 BF428573		BF200040 BF428801 BE493794 BE488319			BE445024 BE00202/ RE490075 BE406018	*	*	BF473029 BE425153	4 14	BE497213	BE404608	BF483843	BE497848	BE494616	BF478389	BF145527	BE406590	BE442010 BE442908	BE443899	BE489053	BE499253	BE500453	BE586087	BF291950*	BF292117	BF484803	BF485021	BG262240 BG213280	
(Continued)	BE495008 BE497290	BE443437	BG263549	BF293091	BE500165	BF4/4493 RF443773	BE518349	BF478852	BE606571	RF407303	BE403422	BF484212	BE405680	BE498758	BE500496	BE405809*	BE406502	BE422631	BE430201 BE489896	BE497800	BE585773	BE591367*	BF201418	BF474511*	BG263463					
(Con	BG275042 BG607214																													
	BE403657 B(BG262967 B(BE637738*	BE424021 BE498921	BE637879	BE637989	BE399103* RF474194	BE424591*	BE445161	BE490584	BE49/62/	BF200870	BF478958*	BG274349	BG604575*																
																														:

TABLE 1

Colored boxes represent different rice chromosomes, 1–12, with colors as shown in Figure 6. ESTs with discrepant location are marked with an *. ESTs that are italicized are not mapped on the consensus map, but have no match with rice sequences. The order of the ESTs within a column from top to bottom corresponds to the order from distal to proximal within bins for the short arm and from proximal to distal on the long arm. The bin designations are the flanking deletion breakpoints, proximal to distal; see Figures 5 and 6.

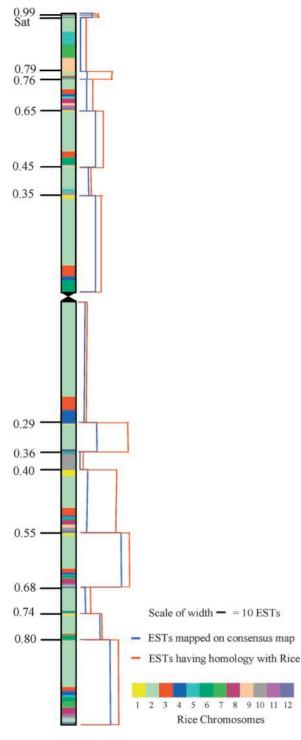


FIGURE 6.—Comparative analysis of wheat group 6 ESTs with rice BAC/PAC sequences. The wheat consensus chromosome 6 is shown with deletion breakpoints and FL values on the left. Each deletion bin is color coded according to the rice chromosome with matching ESTs mapped to that bin. Each bin is spanned by red and blue bar charts on the right of the chromosome. The bar charts are drawn to scale using actual number of ESTs. The width of the red bar chart shows the number of wheat ESTs with homology to the rice chromosomes and the blue bar chart shows the number of ESTs on the consensus wheat group 6 map.

were three times more breakpoints resulting in a finer resolution. The estimated bin size on the individual deletion maps ranged from ~ 3 (the bin distal to deletion 6DS-6) to 299 Mb (C-6BS-5) with a mean of 88 Mb (Figure 1). On the other hand, consensus-map bin size ranged from 3 (for short-arm bin 0.99-1.00) to 119 Mb (for short-arm bin 0.0-0.35) with a mean of 43 Mb (Figure 5). More than a 30-fold difference was observed for gene density among bins on the consensus map compared to a 14-fold difference in size among individual bins. This comparison suggests that the difference in gene density may be even greater if additional breakpoints were available (GILL et al. 1996b; ERAYMAN et al. 2004). The limitations of the consensus map construction are pointed out by the fact that $\sim 15\%$ of the ESTs had discrepant locations among the homoeologs. Although order and colinearity are conserved among the three genomes for most of the genes, significant differences may be present due to differential amplification of the three genomes, chromosomal rearrangements, and gene copy number.

Using only one restriction enzyme, $\sim 30\%$ of the ESTs detected loci on all three chromosomes, 22% detected loci on two, and the remaining ESTs detected loci only on one of the three homoeologs. This large number of ESTs mapping to only one of the chromosomes can be attributed to the use of only one restriction enzyme. By using two restriction enzymes for a similar physical mapping experiment, $\sim 81\%$ (61/75) wheat group 1 gene markers detected loci on two, and only 7% (5/75) detected loci on one of the three genomes (SANDHU *et al.* 2001). In the present study, $\sim 45\%$ (2305/5154) of the fragments detected by group 6-specific ESTs were monomorphic and that may be resolved with the use of additional restriction enzymes.

The extent and distribution of EST duplication on group 6 chromosomes was similar to that reported for the wheat genome as a whole (QI et al. 2004). About 21% of the wheat sequences have paralogous loci (Акнимоv et al. 2003a). In this study, 32% (287) of the ESTs detected paralogous loci on other chromosomes ranging from 13% for group 4 to 20% for groups 2 and 7. About 4% of the ESTs detected paralogous loci on group 6, of which one-half were on the same chromosome. In barley, 20-30% of probes detected duplicated loci (GRANER et al. 1991; KLEINHOFS et al. 1993). Some of the other similar estimates obtained from the genetic linkage analysis were 28% of the cDNA clones and 34% of the PstI genomic clones in T. monococcum L. (DUBCOV-SKY et al. 1996), and 31% in Aegilops tauschii Coss. (K. S. GILL et al. 1991). These duplicated loci could have resulted from interchromosomal exchanges, intergenomic invasions, and dispersion of specific DNA elements during genome evolution through polyploidization (WENDEL 2000; AKHUNOV et al. 2003a).

Several wheat-rice comparisons have been made and

slightly different results were observed, depending on methods and criteria. Genetic linkage-map comparisons between wheat and rice identified syntenic chromosomes between the two genomes (AHN et al. 1993; KUR-ATA et al. 1994; DEVOS et al. 1995; SHERMAN et al. 1995; VAN DEYNZE et al. 1995; SAGHAI-MAROOF et al. 1996; DEVOS and GALE 1997). Depending upon stringency, sequence comparisons between wheat and rice showed that 50-98% of the rice genes are similar to those of wheat. For example, GOFF *et al.* (2002) reported $\sim 98\%$ protein sequence homology among rice, maize, wheat, and barley. On the other hand, 65% of wheat ESTs identified rice homologs at $E < 10^{-15}$ (Sorrells *et al.* 2003). Similar comparisons in the present study at a slightly higher stringency showed that only $\sim \!\!43\%$ of group 6 ESTs have rice homologs. Even at a liberal cutoff value ($E < 10^{-1}$), only 67% (593/882) of the ESTs detected rice homologs. Therefore, we conclude that at least 33% of the wheat ESTs do not have rice homologs.

Previous studies using RFLP markers (GALE and DEVOS 1998) and wheat ESTs (SORRELLS *et al.* 2003) have reported that wheat homoeologous group 6 chromosomes illustrate substantial homology to rice with the best conservation of gene order and content with rice chromosome 2 (SORRELLS *et al.* 2003). In the present study, however, of the 43% group 6 ESTs that identified rice homologs, only 58% were on rice chromosome 2. The remaining were present as small blocks on the other rice chromosomes.

Individual bin comparisons with rice sequences showed that, in addition to chromosome 2, other rice chromosome segments were present in all the bins as 1-10 blocks of varying sizes. Each rice chromosomal block was identified by 1-6 wheat ESTs, suggesting that these blocks are not paralogous loci but are true homologs of wheat group 6 scattered on other rice chromosomes (Figure 6). Since most of the rice chromosomal blocks homologous to wheat group 6 bins have been identified, it should be possible to use the rice sequence information efficiently and accurately for wheat genomics. Furthermore, rice BAC/PAC contigs can be used to order wheat ESTs within bins. In this study, we resolved the order of 385 wheat ESTs within 16 bins (Table 1). However, the accuracy of this order needs to be determined.

The authors thank Anup Randhawa for her critical review of this manuscript. This is a contribution of the Agriculture Research Center, Washington State University, journal series no. 0301-04. This material is based upon work supported by the National Science Foundation under cooperative agreement no. DBI-9975989.

LITERATURE CITED

- ADAMS, M. D., J. M. KELLEY, J. D. GOCAYNE, M. DUBNICK, M. H. POLYMEROPOULOS *et al.*, 1991 Complementary DNA sequencing: expressed sequence tags and human genome project. Science 252: 1651–1656.
- AHN, S., and S. D. TANKSLEY, 1993 Comparative linkage maps of

the rice and maize genomes. Proc. Natl. Acad. Sci. USA 90: 7980–7984.

- AHN, S., J. A. ANDERSON, M. E. SORRELLS and S. D. TANKSLEY, 1993 Homoeologous relationships of rice, wheat and maize chromosomes. Mol. Gen. Genet. 241: 483–490.
- AKHUNOV, E. D., A. W. GOODYEAR, S. GENG, L. L. QI, B. ECHALIER et al., 2003a The organization and rate of evolution of wheat genomes are correlated with recombination rates along chromosome arms. Genome Res. 13: 753–763.
- AKHUNOV, E. D., A. R. AKHUNOVA, A. M. LINKIEWICZ, J. DUBCOVSKY, D. HUMMEL *et al.*, 2003b Synteny perturbations between wheat homoeologous chromosomes caused by locus duplications and deletions correlate with recombination rates. Proc. Natl. Acad. Sci. USA **100**: 10836–10841.
- ALTSCHUL, S. F., T. L. MADDEN, A. A. SCHAFFER, J. ZHANG, Z. ZHANG et al., 1997 Gapped BLAST and PSI-BLAST: a new generation of protein database search programs. Nucleic Acids Res. 25: 3389– 3402.
- ANDERSON, J. A., Y. OGIHARA, M. E. SORRELLS and S. D. TANKSLEY, 1992 Development of a chromosomal arm map for wheat based on RFLP markers. Theor. Appl. Genet. 83: 1035–1043.
- ARUMUGANATHAN, K., and E. D. EARLE, 1991 Estimation of nuclear DNA content of plants by flow cytometry. Plant Mol. Biol. Rep. 9: 208–218.
- BARAKAT, A., N. CARELS and G. BERNARDI, 1997 The distribution of genes in the genomes of Graminae. Proc. Natl. Acad. Sci. USA 94: 6857–6861.
- BENNETZEN, J. L., and M. FREELING, 1993 Grasses as a single genetic system: genome composition, colinearity and compatibility. Trends Genet. 9: 259–261.
- BENNETZEN, J. L., P. SANMIGUEL, M. CHEN, A. TIKHONOV, M. FRANCKI et al., 1998 Grass genomes. Proc. Natl. Acad. Sci. USA 95: 1975– 1978.
- DELANEY, D. E., S. NASUDA, T. R. ENDO, B. S. GILL and S. H. HULBERT, 1995a Cytologically based physical maps of the group-2 chromosomes of wheat. Theor. Appl. Genet. 91: 568–573.
- DELANEY, D. E., S. NASUDA, T. R. ENDO, B. S. GILL and S. H. HULBERT, 1995b Cytologically based physical maps of the group 3 chromosomes of wheat. Theor. Appl. Genet. 91: 780–782.
- DEVOS, K. M., and M. D. GALE, 1997 Comparative genetics in the grasses. Plant Mol. Biol. **35:** 3–15.
- DEVOS, K. M., J. DUBCOVSKY, J. DVOŘÁK, C. N. CHINOY and M. D. GALE, 1995 Structural evolution of wheat chromosomes 4A, 5A, and 7B and its impact on recombination. Theor. Appl. Genet. 91: 282–288.
- DILBIRLIGI, M., M. ERAYMAN, D. SANDHU, D. SIDHU and K. S. GILL, 2004 Identification of wheat chromosomal regions containing expressed resistance genes. Genetics 166: 461–481.
- DUBCOVSKY, J., M. C. LUO, G. Y. ZHONG, R. BRANSTEITTER, A. DESAI et al., 1996 Genetic map of diploid wheat, *Triticum monococcum* L., and its comparison with maps of *Hordeum vulgare* L. Genetics **143**: 983–999.
- ENDO, T. R., and B. S. GILL, 1996 The deletion stocks of common wheat. J. Hered. 87: 295–307.
- ERAYMAN, M., D. SANDHU, D. SIDHU, M. DILBIRLIGI and K. S. GILL, 2004 Demarcating the gene-rich regions of the wheat genome. Nucleic Acids Res. 32: 3546–3565.
- FARIS, J. D., K. M. HAEN and B. S. GILL, 2000 Saturation mapping of a gene-rich recombination hot spot region in wheat. Genetics 154: 823–835.
- FLAVELL, R. B., M. D. BENNETT, J. B. SMITH and D. B. SMITH, 1974 Genome size and the proportion of repeated nucleotide sequence DNA in plants. Biochem. Genet. 12: 257–269.
- GALE, M. D., and K. M. DEVOS, 1998 Comparative genetics in the grasses. Proc. Natl. Acad. Sci. USA 95: 1971–1974.
- GILL, B. S., B. FRIEBE and T. R. ENDO, 1991 Standard karyotype and nomenclature system for description of chromosome bands and structural aberrations in wheat (*Triticum aestivum*). Genome 34: 830–839.
- GILL, K. S., E. L. LUBBERS, B. S. GILL, W. J. RAUPP and T. S. Cox, 1991 A genetic linkage map of *Triticum tauschii* (*DD*) and its relationship to the *D* genome of bread wheat (*AABBDD*). Genome **34:** 362–374.
- GILL, K. S., B. S. GILL and T. R. ENDO, 1993 A chromosome regionspecific mapping strategy reveals gene-rich telomeric ends in wheat. Chromosoma 102: 374–381.
- GILL, K. S., B. S. GILL, T. R. ENDO and E. V. BOYKO, 1996a Identifica-

tion and high-density mapping of gene-rich regions in chromosome group 5 of wheat. Genetics **143**: 1001–1012.

- GILL, K. S., B. S. GILL, T. R. ENDO and T. TAYLOR, 1996b Identification and high-density mapping of gene-rich regions in chromosome group 1 of wheat. Genetics 144: 1883–1891.
- GOFF, S. A., D. RICKE, T. H. LAN, G. PRESTING, R. WANG et al., 2002 A draft sequence of the rice genome (*Oryza sativa* L. ssp. japonica). Science 296: 92–100.
- GRANER, A., A. JAHOOR, J. SCHONDELMAIER, H. SIEDLER, K. PILLEN *et al.*, 1991 Construction of an RFLP map of barley. Theor. Appl. Genet. 83: 250–256.
- HOHMANN, U., T. R. ENDO, K. S. GILL and B. S. GILL, 1994 Comparison of genetic and physical maps of group 7 chromosomes from *Triticum aestivum* L. Mol. Gen. Genet. **245:** 644–653.
- KELLOGG, E., 1998 Relationships of cereal crops and other grasses. Proc. Natl. Acad. Sci. USA 95: 2005–2010.
- KLEINHOFS, A., A. KILIAN, M. A. SAGHAI-MAROOF, R. M. BIYASHEV, P. HAYES *et al.*, 1993 A molecular, isozyme and morphological map of the barley (*Hordeum vulgare*) genome. Theor. Appl. Genet. 86: 705–712.
- KOTA, R. S., K. S GILL, B. S. GILL and T. R. ENDO, 1993 A cytogenetically based physical map of chromosome 1B in common wheat. Genome 36: 548–554.
- KURATA, N., G. MOORE, Y. NAGAMURA, T. FOOTE, M. YANO *et al.*, 1994 Conservation of genomic structure between rice and wheat. Biotechnology **12**: 276–278.
- LAZO, G. R., S. CHAO, D. D. HUMMEL, H. EDWARDS, C. C. CROSSMAN et al., 2004 Development of an expressed sequence tag (EST) resource for wheat (*Triticum aestivum* L.): unigene analysis, probe selection and bioinformatics for a 16,000-locus bin map. Genetics **168**: 585–593.
- MICKELSON-YOUNG, L., T. R. ENDO and B. S. GILL, 1995 A cytogenetic ladder-map of the wheat homoeologous group 4 chromosomes. Theor. Appl. Genet. 90: 1007–1011.
- QI, L. L., B. ECHALIER, S. CHAO, G. R. LAZO, G. E. BUTLER *et al.* 2004 A chromosome bin map of 16,000 expressed sequence tag loci and distribution of genes among the three genomes of polyploid wheat. Genetics **168**: 701–712.
- SAGHAI-MAROOF, M. A., G. P. YANG, R. M. BIYASHEV, P. J. MAUGHAN and Q. ZHANG, 1996 Analysis of the barley and rice genomes by comparative RFLP linkage mapping. Theor. Appl. Genet. 92: 541–551.

- SANDHU, D., and K. S. GILL, 2002 Gene-containing regions of wheat and the other grass genomes. Plant Physiol. **128:** 803–811.
- SANDHU, D., J. A. CHAMPOUX, S. N. BONDAREVA and K. S. GILL, 2001 Identification and physical localization of useful genes and markers to a major gene-rich region on wheat group 1S chromosomes. Genetics 157: 1735–1747.
- SEARS, E. R., 1954 The Aneuploids of Common Wheat. Bull. 572, University of Missouri Agricultural Experiment Station, Columbia, MO.
- SEARS, E. R, 1966 Nullisomic-tetrasomic combinations in hexaploid wheat, pp. 29–45 in *Chromosome Manipulations and Plant Genetics*, edited by R. RILEY and K. R. LEWIS. Oliver & Boyd, Edinburgh.
- SEARS, E. R., and L. M. S. SEARS, 1978 The telocentric chromosomes of common wheat, pp. 389–407 in *Proceedings of the 5th International Wheat Genetics Symposium*, edited by S. RAMANUJAM. Indian Society of Genetics & Plant Breeding, New Delhi, India.
- SHERMAN, J. D., A. L. FENWICK, D. M. NAMUTH and N. L. V. LAPITAN, 1995 A barley RFLP map: alignment of the three barley maps and comparisons to gramineae species. Theor. Appl. Genet. 91: 681–690.
- SIDHU, D., and K. S. GILL, 2004 Distribution of genes and recombination in wheat and other eukaryotes. Plant Cell Tissue Organ Cult. (in press).
- SORRELLS, M. E., M. LA ROTA, C. E. BERMUDEZ-KANDIANIS, R. A. GREENE, R. KANTETY *et al.*, 2003 Comparative DNA sequence analysis of wheat and rice genomes. Genome Res. **13**: 1818–1827.
- VAN DEYNZE, A. E., J. C. NELSON, E. S. YGLESIAS, S. E. HARRINGTON, D. P. BRAGA *et al.*, 1995 Comparative mapping in grasses. Wheat relationships. Mol. Gen. Genet. **248**: 744–754.
- WENDEL, J. F., 2000 Genome evolution in polyploids. Plant Mol. Biol. 42: 225–249.
- WENG, Y., N. A. TULEEN and G. E. HART, 2000 Extended physical maps and a consensus physical map of the homoeologous group 6 chromosomes of wheat (*Triticum aestivum* L. em Thell.). Theor. Appl. Genet. **100**: 519–527.
- WERNER, J. E., T. R. ENDO and B. S. GILL, 1992 Toward a cytogenetically based physical map of the wheat genome. Proc. Natl. Acad. Sci. USA 89: 11307–11311.
- ZHANG, D., D. W. CHOI, S. WANAMAKER, R. D. FENTON, A. CHIN et al., 2004 Construction and evaluation of cDNA libraries for large-scale expressed sequence tag sequencing in wheat (*Triticum* aestivum L.). Genetics 168: 595–608.

Communicating editor: J. P. GUSTAFSON