Campus Open Forum

Chilled Water Plant & Distribution Project

Ryan F. Swanson, AIA, AUA, LEED AP BD+C

Associate Vice President Facilities & University Architect



Major Capital Project Sites

Current & Upcoming Spring 2015 – Fall 2017

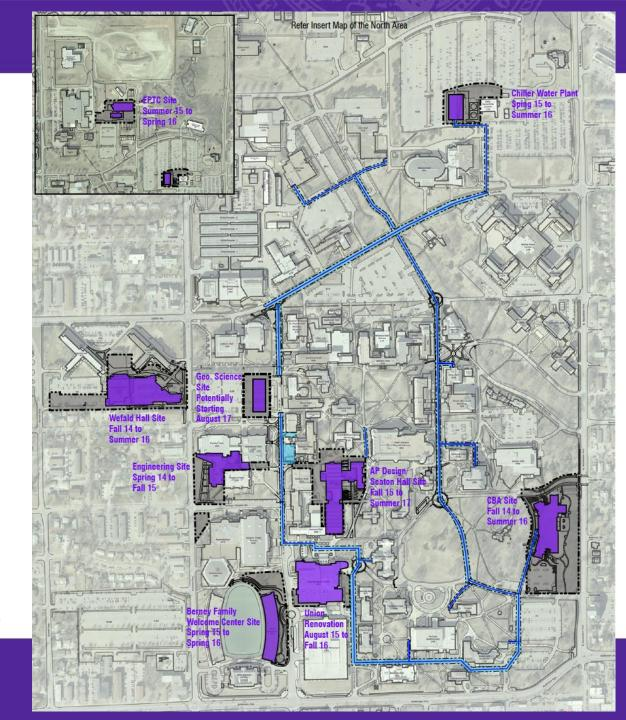
- Engineering IV
- CBA
- Berney Family Welcome Center
- Wefald Hall
- Chilled Water Plant
- Union Renovations
- Equine Performance Testing Center
- Seaton Hall AP Design
- Geosciences



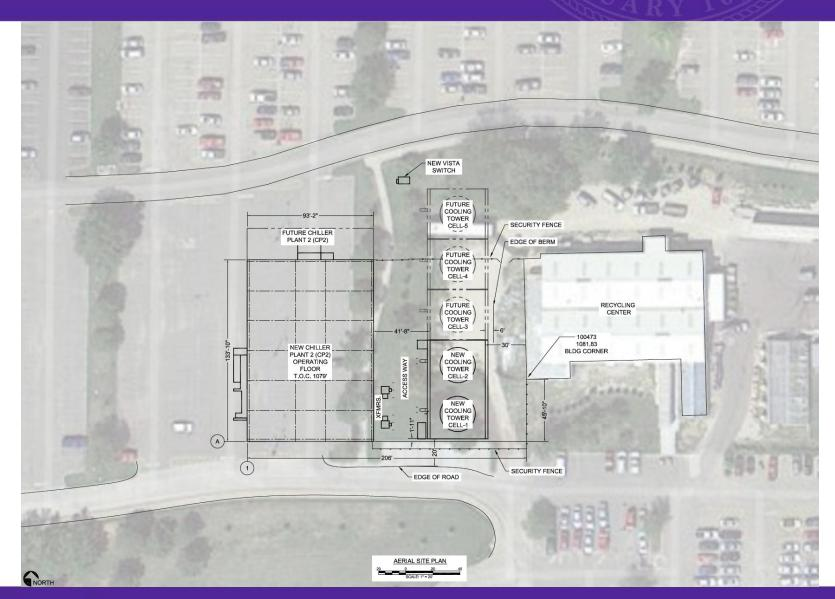
Construction Building Chilled Water Distribution Construciton Site Chilled Water Distribution







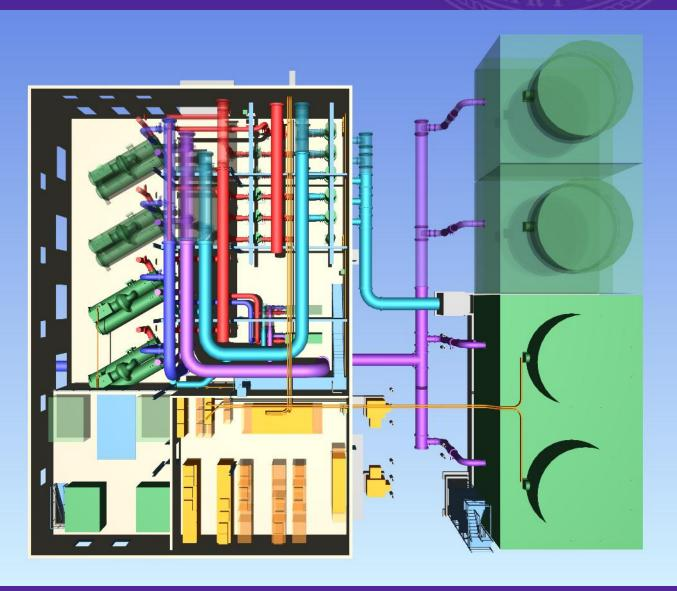
Chilled Water Plant - Building Site

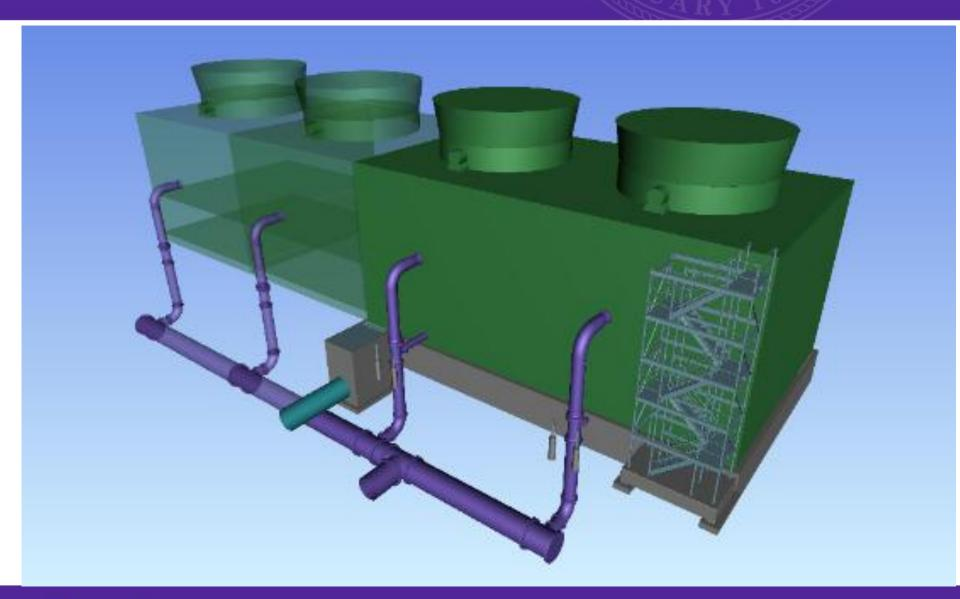




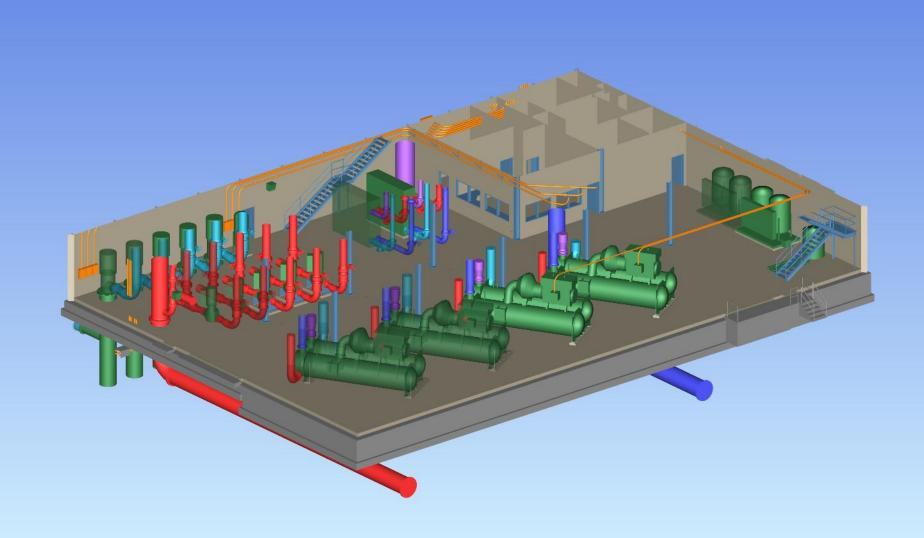




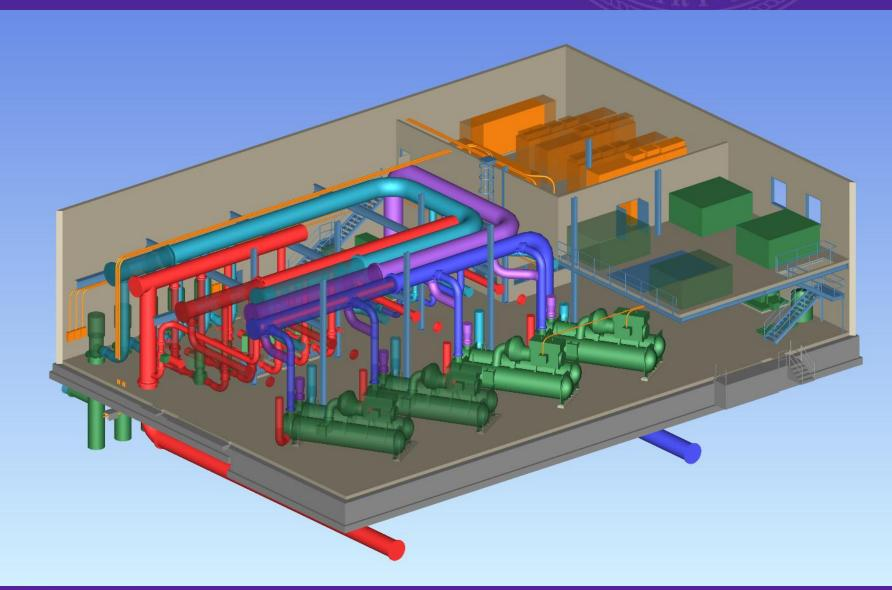








Chilled Water Plant – Electrical Gear Mezzanine



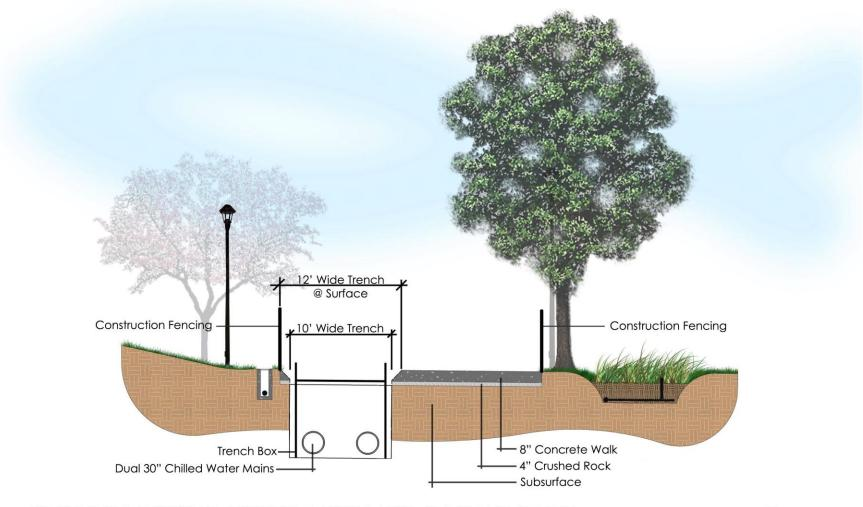
Chilled Water Plant Distribution



Chilled Water Plant Distribution



Chilled Water Distribution - Trench Section









Chilled Water – Spring 2015

Construction Activities

ADA Parking Relocations

17th Street CWD Trench and Pipe Installation Work

Bore Chilled Water Lines to CBA

17th Street Hardscape and Landscape continues into summer

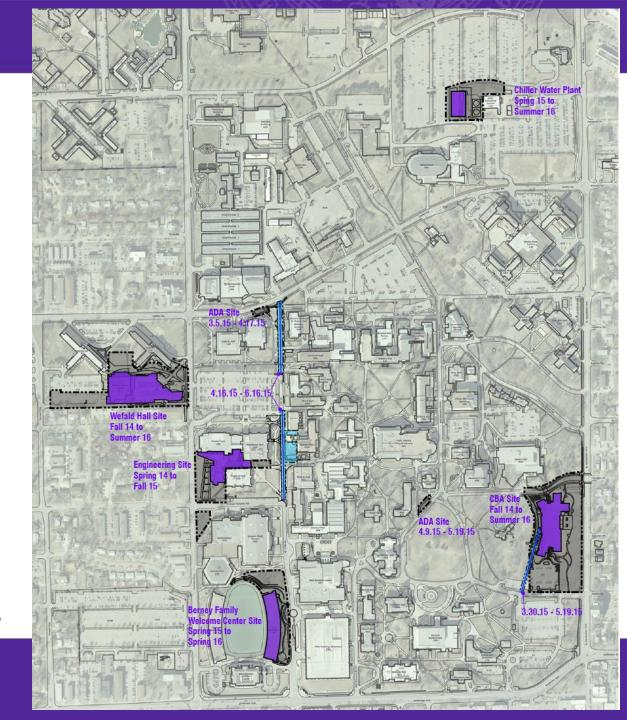


Chilled Water Distribution Construciton Site









Chilled Water – Summer 2015

Construction Activities

Claflin Road - CWD Trench,
Pipe and Road Paving

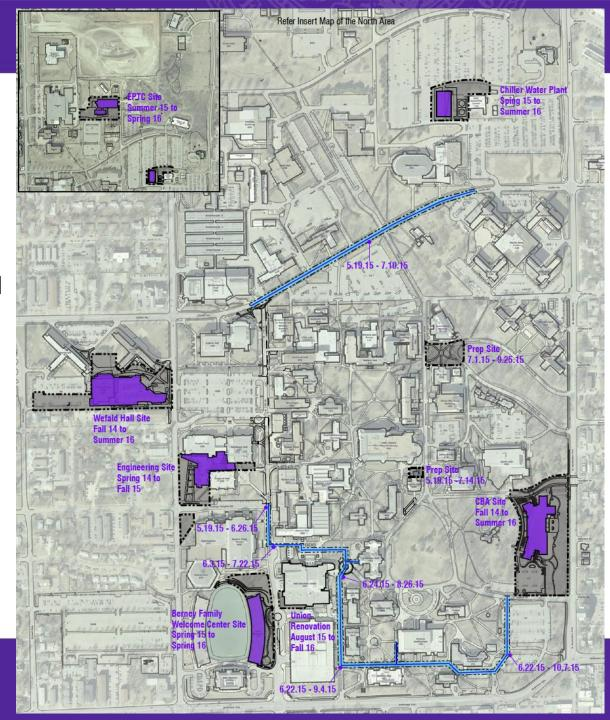
Mid Campus Site Prep - North of Holton; North King Hall and South Leadership Studies

College Hts. to Vattier - CWD Trench, Pipe, Hardscape and Landscape. Beach area Hardscape and Landscape completes in early Oct









Chilled Water – Fall 2015

Construction Activities

Claflin to Dole & Call Halls - CWD Trench, Pipe and Road Paving

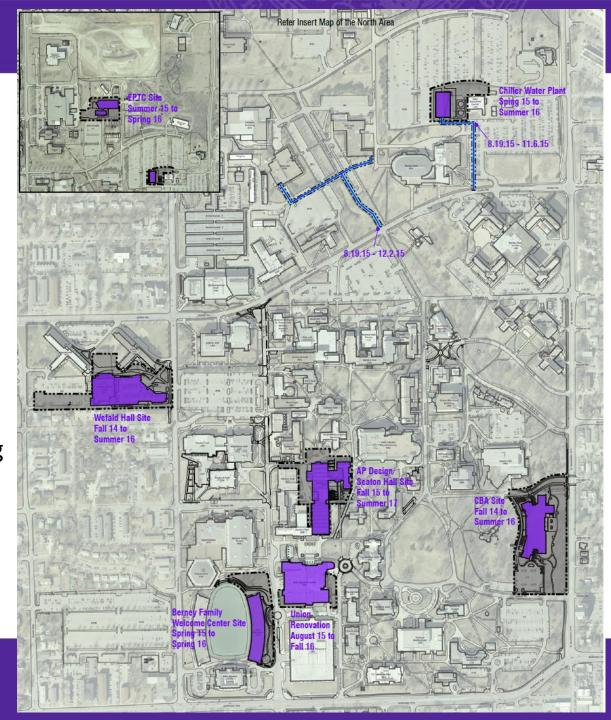
Claflin to New Chiller Plant - CWD Trench, Pipe and Road Paving

Key Milestone: Chilled Water Available to New CBA Building From Existing Plant









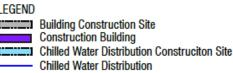
Chilled Water – Spring 2016

Construction Activities

Claflin to Old Claflin - CWD Trench, Pipe and Road Paving

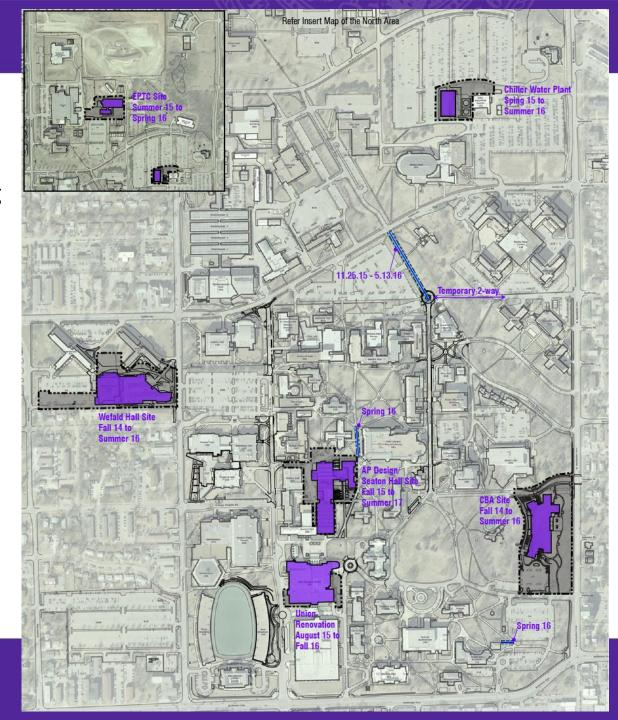
Temporarily open Old Claflin for 2-way traffic

West of Hale Library – CWD Trench, Pipe, Hardscape and Landscape









Chilled Water – Summer 2016

Construction Activities

Mid Campus – Old Claflin to Lovers Lane - CWD Trench, Pipe, Hardscape and Landscape

Install 2 Roundabouts
Mid Campus / Old Claflin
Mid Campus / Lovers Lane

Vattier - CWD Trench, Pipe, Hardscape and Landscape

Begin Butterfly Lane Trench

LEGEND

ILLEGIAND

Building Construction Site

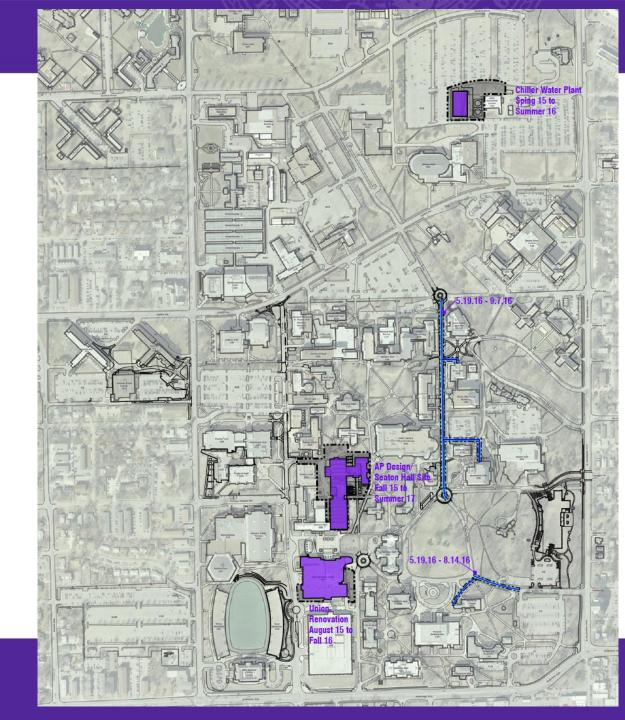
Construction Building

Chilled Water Distribution Construction Site

Chilled Water Distribution







Chilled Water – Fall 2016

Construction Activities

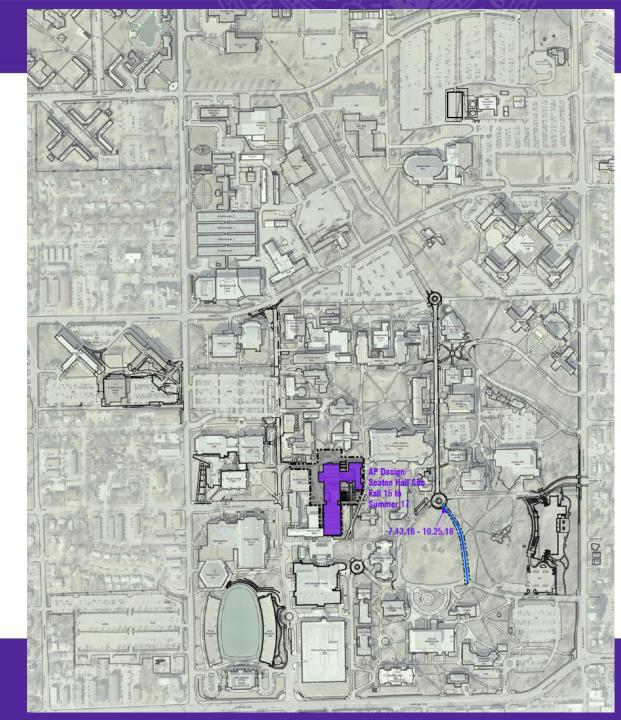
Butterfly Lane - CWD Trench, Pipe, Hardscape and Landscape

Campus Chilled Water Loop Fully Complete by Oct 2016

EGEND
Building Construction Site
Construction Building
Chilled Water Distribution Construciton Site
Chilled Water Distribution







Capital Project Sites at KSU

Tentatively Starting Summer/Fall 2017

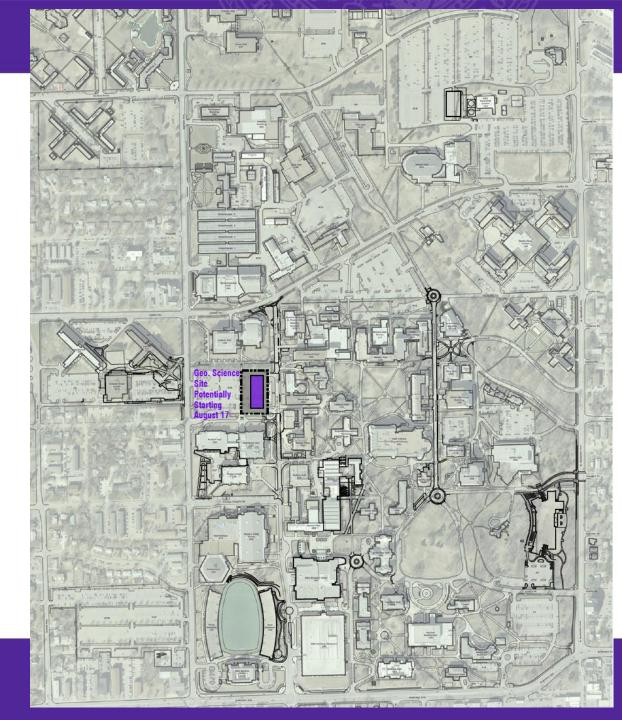


Building Construction Site
Construction Building

Chilled Water Distribution Construciton Site

Chilled Water Distribution








Chilled Water Distribution – 17th Street Rebuild Plan



17th Street Rebuild Plan – Claflin & 17th Street Looking South



ENHANCED LANDSCAPE BEHIND

CENTER TITLE COLUMN

LIMESTONE WING WALLS

CLAFLIN GATEWAY



17th Street Rebuild Plan – Claflin & 17th Street Looking South

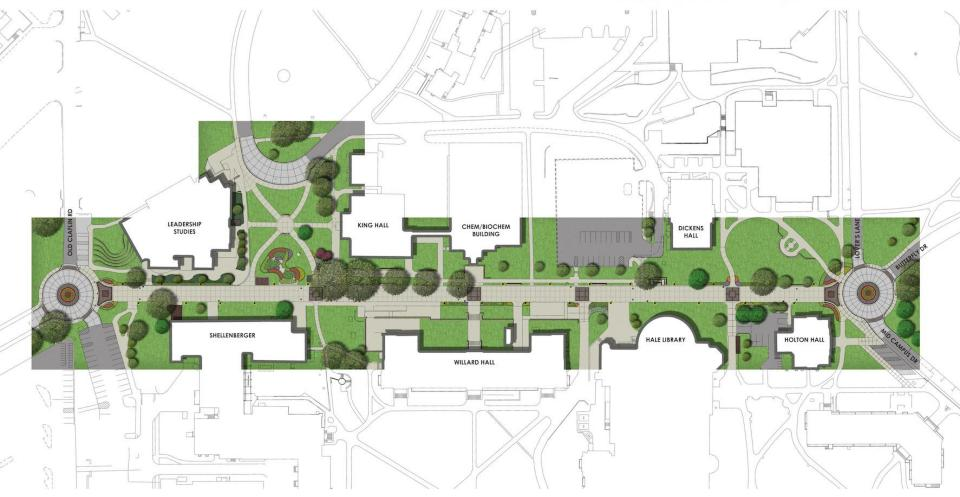


17th Street Rebuild Plan – Safety Fence At Existing Plant



17th Street/Power Plant - Seat Wall/Fence/Column Sketch - Elevation





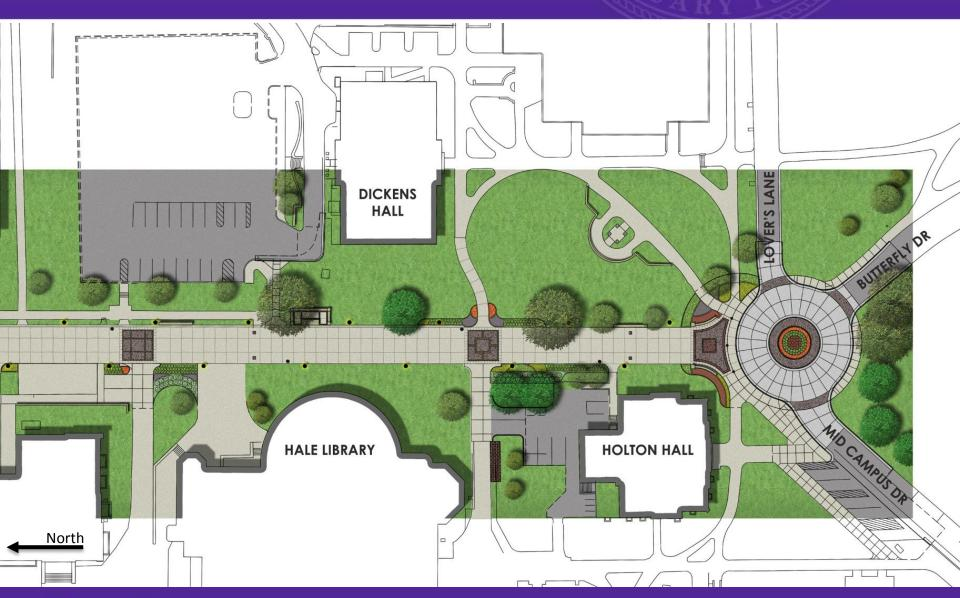
MID CAMPUS DRIVE SITE PLAN







KANSAS STATE



Chilled Water Distribution – Future Seating Area



SEATING AREA ELEVATION & PLAN





Hardscape - Material

CONCRETE FINISHES









CONCRETE PAVER PATTERNS





CONCRETE PAVER TYPES





Running Bond



LIMESTONE VENEER TYPES





Holland Stone & Eco Holland Stone, Non-Tumbled

Moduline Stone (Used for Square Corner Pavers)

Machine Split Rubble Veneer, Cottonwood Color

CONCRETE PAVER COLORS



















Honed

Hardscape – Site Lighting & Other Materials

FENCES & GATES







Montage II Classic Fence (4-Rail Model)



Montage II Classic Swing Gate (4-Rail Model)



Passport II Sliding Gate

PEDESTRIAN LIGHTING, BOLLARDS & TRASH RECEPTACLES





Pedestrian Lighting Per KSU Standard



Sentry Central Park Light Fixture - 17th St. Claflin



Bollard - Sternberg 6201B Oxford (Unlit)



Ultra Site Lexington LX-36

Landscape – Planting Material

SHADE TREES



London Plane Tree - Form B



Bark



Leaf



White Oak - Form



Bark



Leaf & Fruit

EVERGREEN & ORNAMENTAL TREES



Eastern White Pine



Prairie Fire Crabapple

ORNAMENTAL SHRUBS



Compact Koreanspice Viburnum



Yellow Twig Dogwood

ORNAMENTAL GRASSES



'The Blues' Little Bluestem



Big Bluestem



Yellow Indian Grass



Shenandoah Switchgrass

FLOWERING PERENNIALS



'Goldsturm' Black Eyed Susan



'Kobold' Gayfeather



'Arizona Sun' Blanket Flower



New England Aster



'Bright Star' Coneflower

Questions & Comments

