
English Language Program Kansas State University

Teaching International Teachers to Use Technology Using Free Web Tools

Jenell Williams
Christina Kitson
Max Stinnett

- e-portfolio
- Publication
- Online assignments
- Flipped classes
- Distance education
- MOOC study groups
- Social network language learning





- prepare students for online assignments and collaborations required in the US academic system
- give students skills to present themselves effectively in the digital environment at K-State and in their future professional lives

Tools/Spring 2012

- KSOL message board
- Wordpress blog
- Google Documents
- Google sites
- ElateWiki
- Voice Thread
- YouTube

Foundation

Using the spring 2012 Digital English for students as a template, we...

Modified the course for teachers

- Students
- Two requirements
- Brainstormed tech tools
- Prioritized and selected tools
- 8 week short course

Course Goals

Evolution of course goals

- original quite grandiose outline, more tools than what we could have covered
- wanted to expose them to free web 2.0 tools that they could use at home
- wanted students to learn how to learn new software so at the beginning we either found or created tutorials
- by the end of the semester we were encouraging them to find their own tutorials

Teachers of the course

Survey and Course Scheduling

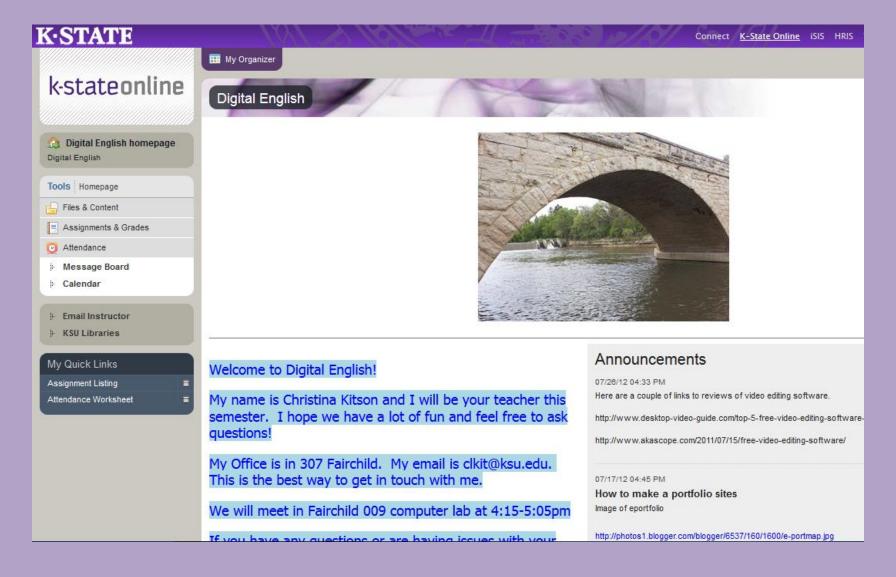
Survey Results

- Compared survey results to our outline
- Developed materials and finalized tool choices
- Weekly collaboration

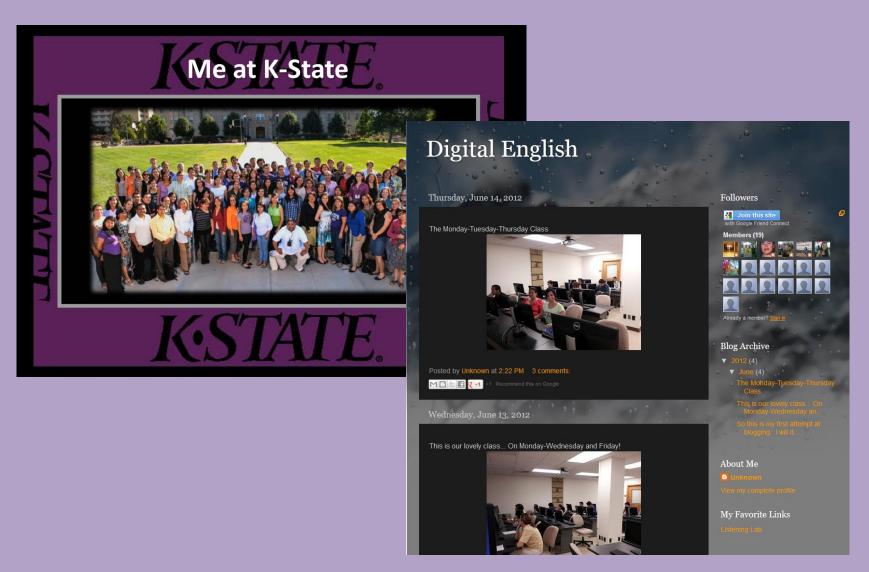
Schedule

- Max's section
- Christina's section

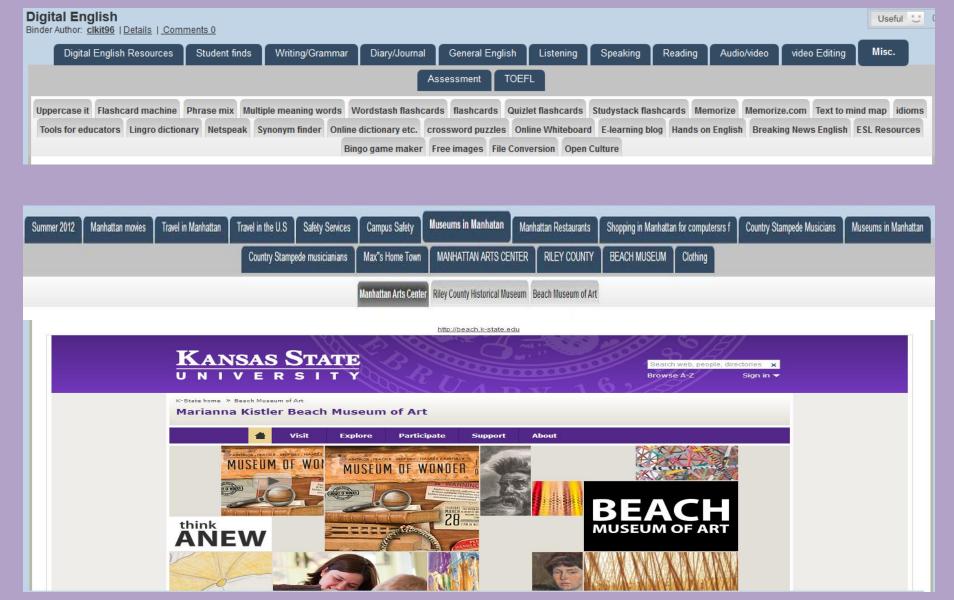
Learning Management Systems

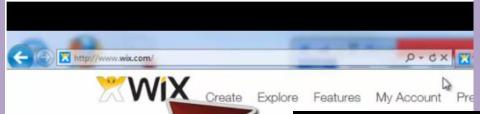


Blogs

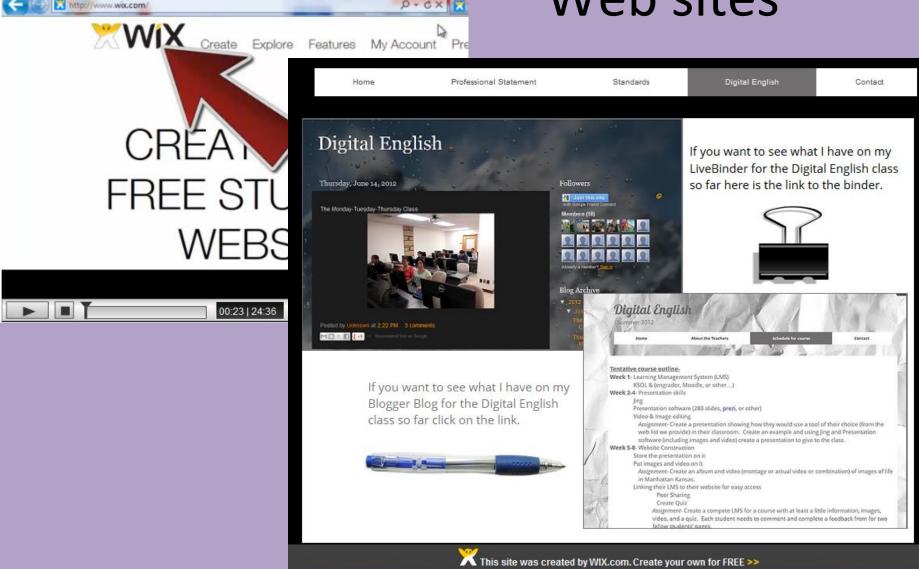


Social Book Marking





Web sites



Student's E-portfolio sites

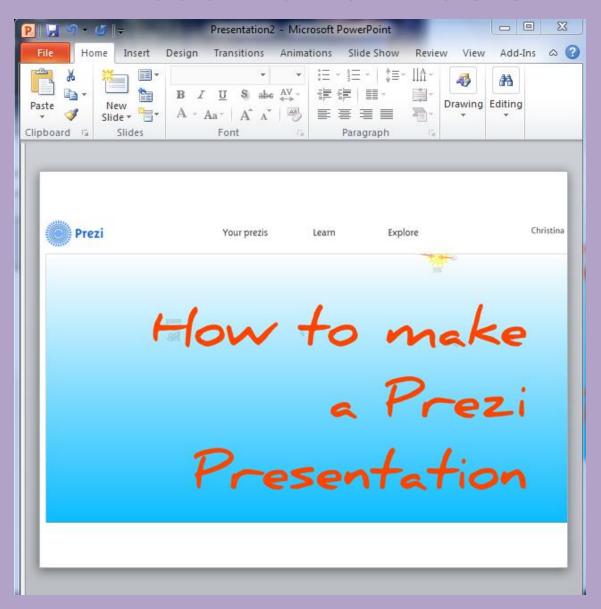


Goteachers Program in KSU



Taking writing classes in order to acquire an academic level has helped me to increase my self-confidence about my English skills. First, I studied some chapters of the Academic Writing text and the I was already writing paragraphs, summaries and essays. Also, I have been working in outline doing brainstorming and organizing ideas to have unity and coherence.

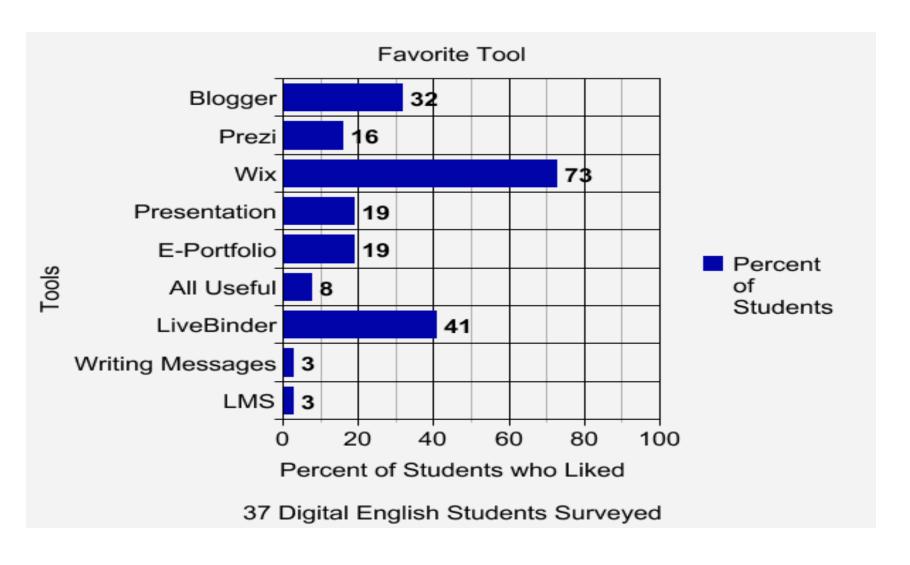
Presentation tools



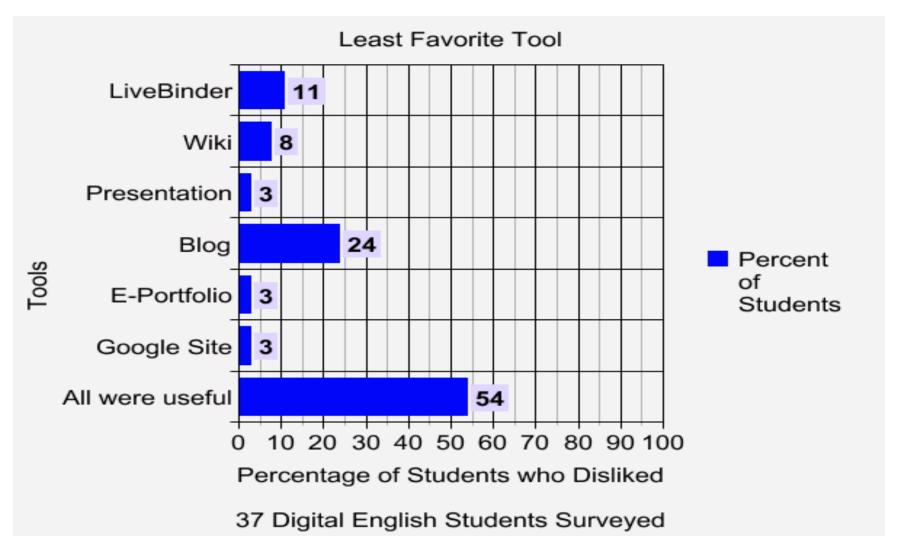
Reflection

- non-credit course but great participation
- keep records of sign-ins
- use internet to find additional tools
- don't worry about breaking the computer
- ·learn to learn
- don't try wiki's for synchronous class work
- be willing to be flexible

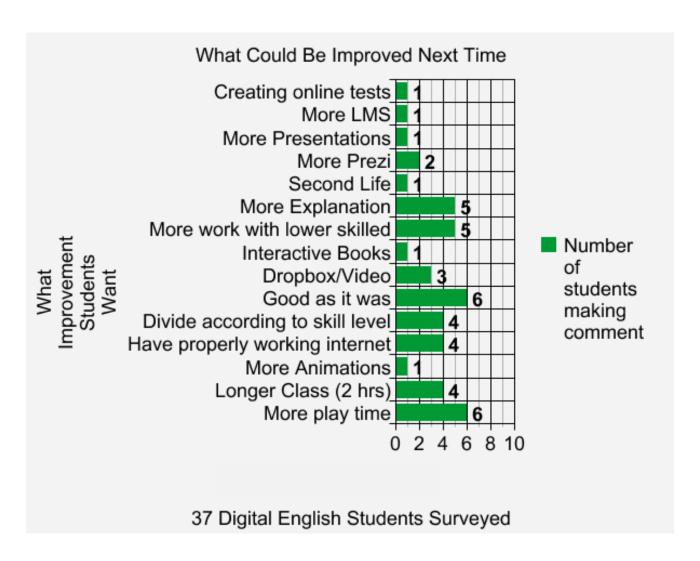
Insights and Wrap up



Insights and Wrap up



Insights and Wrap up



Exit Survey Responses

apilantoweaon rhbase bearn the Penezi Withtonose phactices will be velop apilagnay nich wide est gree abstent in glas killes and to present ations. the culture.

I plan to create a friendly website to keep in touch with students by possible to be the properties and how too says the test with looks in! !!! ass.

When I began the semester I did not have idea of many things that I am trying to buy a projector to make my classes more interesting now I know, for example creating my own web page and interactive with my students. Before I have never work with

wah nagesindependent twill be from the person of the state of the stat

I will certainly use computers and technology more in the did not use computers for my classes because I did not know classroom than before. I plan to create a live binder to give my about the different practical programs. Now I know how to use students addresses to surf and practice English on line. Also, I them. Knowledge is not just in classes if we open our window to create a E-portfolio to put ideas and important information about outside we get more experiences and we can make more friends the subjects I have to teach. I will like to try with my students to who are waiting for us to help in whatever we need. create their own e-portfolios and blog to share information.

For a copy of this PowerPoint

•http://goo.gl/q0hCy

