

2012 - 13 Senior Survey Agriculture Report

Office of Assessment July 2013

2012-2013 SENIOR SURVEY COLLEGE OF AGRICULTURE SURVEY REPORT

Prepared by:

Christopher Urban Assistant Director

Priyanka Masuram Graduate Assistant

Amanda Mellenbruch Undergraduate Assistant

Office of Assessment

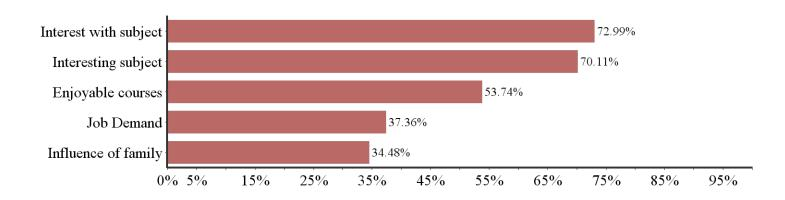
Kansas State University

July 2013

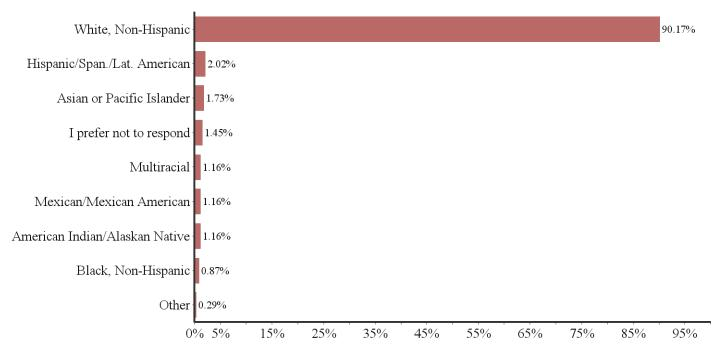
Introduction

- In the College of Agriculture, there were **348** responses.
- 98% reported that they had a *positive* (32%) or *very positive* (66%) attitude toward K-State.
- 98% indicated that they definitely (66%) or probably (32%) would recommend K-State to others.
- 57% were female, while 43% were male.
- 96% reported that they were U.S. citizens.
- 58% reported that they were involved in volunteer work during their K-State career.
- 2% reported that their plans after graduation were to engage in volunteer service (Peace Corps, Americorp, etc.).

Top 5 Reasons for Choosing Major



Ethnicity/Race of Respondents

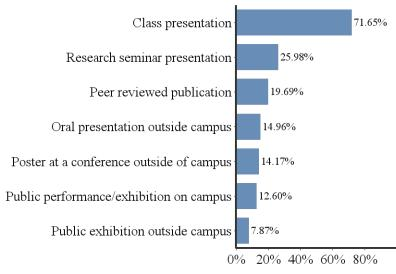


K-State 2025 Thematic Goal I Research, Scholarly, and Creative Activities, and Discovery

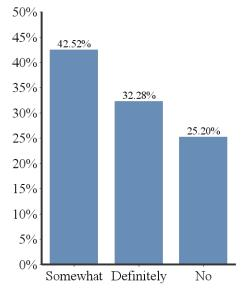
130 respondents (38%) reported that they were involved in a research or creative endeavor. Of those respondents...

- 66% reported being involved for 1 semester
- 21% reported being involved for 2 semesters
- 7% reported being involved for 3 semesters
- 5% reported being involved for 4 semesters
- 1% reported being involved for 5 semesters

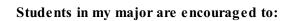
What types of dissemination of your undergraduate research/creative endeavor did you successfully achieve?

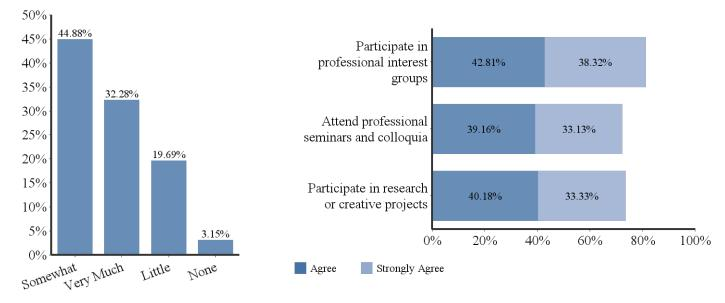


Did your undergraduate research/creative endeavor contribute to your career choice?



To what extent did the undergraduate research/creative endeavor experience contribute to your undergraduate academic success?

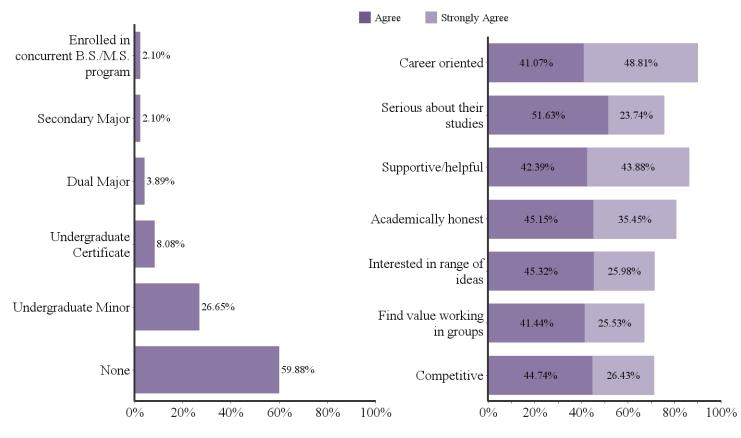




K-State 2025 Thematic Goal II **Undergraduate Educational Experience**

- 90% reported that they *strongly agreed* (49%) or *agreed* (41%) that their majors were academically stimulating.
- 81% reported that they felt a sense of belonging among students, student groups, and activities.
- 80% reported that they felt a *moderate* to *strong emphasis* on the development of academic, scholarly, and intellectual qualities.
- 80% reported that they felt a *moderate* to *strong* emphasis on the development of being able to be critical, evaluative, and analytical.
- **79%** reported that they felt a *moderate* to *strong* emphasis on the personal relevance and practical value of their courses.
- 74% reported that they felt a *moderate* to *strong* emphasis on the development of vocationand occupational competence.
- **59%** reported that they felt a *moderate* to *strong* emphasis on the development of aesthetic, expressive, and creative qualities.

Students in my major are:



Did you also graduate with any of the following?

Progress made in each of the following areas as a result of K-State

52% reported that they felt they made *a lot* of progress in gaining a broad general education about different fields of knowledge, and 44% reported that they felt they made *some* progress. This is an area for both K-State outcomes and University Undergraduate outcomes.

K-State 8 General Education Outcomes



Some A Lot

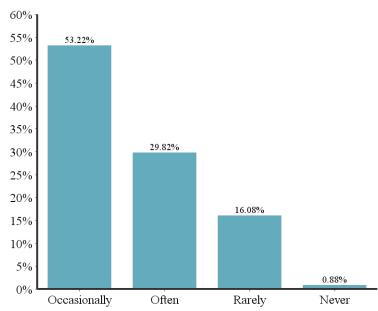
University Undergraduate Learning Outcomes

Written communication skills.	43.64%	41.52%	
Oral communication skills.	43.33%	46.97%	
Technological communication skills.	45.15%	37.27%	
Ability to think critically	39.70%	54.85%	
Developed values and ethical standards.	40.30%	50.61%	
Understand ethical standards of your discipline.	40.91%	53.94%	
Interact positively with people different from you.	36.36%	56.67%	
Understand your abilities and personality.	36.36%	57.27%	
Understand other people and their perspectives.	44.24%	49.09%	
Ability to participate as a team member.	40.61%	53.03%	
0	% 10% 20% 30% 4	0% 50% 60% 70% 80% 90%	100%

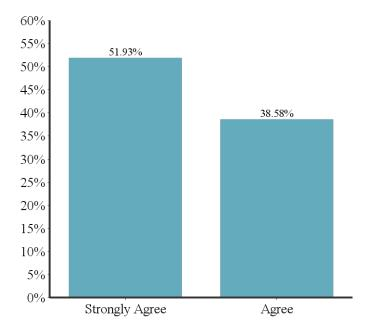
K-State 2025 Thematic Goal V Faculty and Staff

- 86% reported that they *strongly agreed* (51%) or *agreed* (35%) that students in their major were encouraged to become personally acquainted with the department's faculty.
- When asked about relationships with faculty, **84%** reported that faculty are approachable, understanding, and helpful. **82%** reported the same for academic advisors, and **56%** felt the graduate teaching assistants were helpful.

How often did you interact with faculty outside of class time?

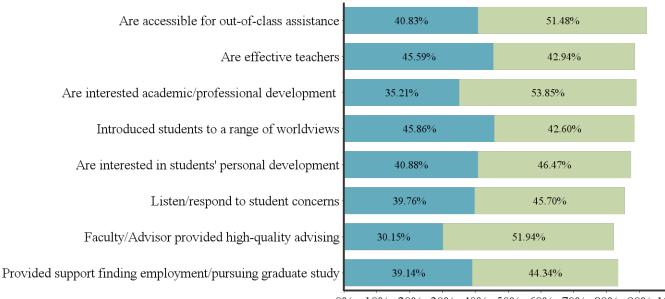


I found my major to be characterized by mutual respect between undergraduates and professors.



In my major, faculty/staff:

Agree 🛛 📕 Strongly Agree



 $0\% \ 10\% \ 20\% \ 30\% \ 40\% \ 50\% \ 60\% \ 70\% \ 80\% \ 90\% \ 100\%$