Family Meals – Nutrition and Skills to Get You Started!

We will begin at 12:15 p.m.

PRESENTERS



Monique Koerner FCS Agent Cottonwood District



Tristen Cope Family and Youth Agent Chisholm Trail District

LIVING WELL WEDNESDAY

K-State Research and Extension Webinar Series

K-State Research and Extension is an equal opportunity employer.


Today's Guide for A Healthy Conversation

Be respectful and open to others.

Please type your questions in the Q&A box and comments into the chat box for our moderators.

Today's session will be recorded and will be posted to our Living Well Wednesday web page at www.ksre.k-state.edu/fcs/livingwellwed/





In accordance with Federal law and U.S. Department of Agriculture (USDA) ovir rights regulations and policies, this institution is prohibited from discriminating on the basis of race, color, authorial origin, sex, ago, disability, and regulation for prior ovir rights activity. (Not all prohibited bases apply to all resonances.).

Program information may be made available in languages other han English. Persons with disabilities who require attendate means of communication for program information (e.g., Braille, large print, auditor)e, and American Sign. Language; should contact the responsible State or local Agency that administers he program or USDAS INFACE Transfer at (2027 27-2000 holde and TTY) or contact USDA through the Federal Relay Service at (800 877-4000).

To file a program discrimination complaint, a complainant should complete a Form AD 3027, USOA Program Discrimination Confedera Form AD 3027, USOA Program Discrimination Colfuc, by calling 1986 435-9929, or by writing a little or address of to USOA. The letter must contain the complainant's name, address, freighner number, and a suffer description of the alleged discriminatory action in sufficient detail to inform the Associated Secretary for CHF Right ASCEIJ about the number and address of an alleged cour injulies violation. The completed AD-3027 forms or later must be submitted to USOA by.

U.S. Department of Agriculture Office of the Assistant Secretary for Civil Rights 1400 Independence Avenue, SW Washington, D.C. 2025/0-9410, or

(833) 256-1665 or (202) 690-7442;

email: program.intake@usda.gov.

program, makewoods.gov.

This institution is an equal opportunity provider.

orforme a la ley fedural y las politicas y regulaciones de derechos civires del Departamento de Apricultura de las desechos civires del Departamento de Apricultura de las Estados birtidos (2015A), seda astatución temp porticidos de Capacidad, verginar e nerechisas de resultadas en el passado indiscionadas cen los derechos civires (na todos livis principios de profuticados palican a fosios de programas).

os pronocuos apunar a cono co programas.

La información de programa puede estar disponible en ofros idionais atomás del regiles. Las personas con discapacidades que requisación abomás del regiles. Las personas con discapacidades que requisación abomás por cerprola, Bertan, tetra agrandada, grabación del audio y limpujas de salvás americansis delen comunicarios con de audio y limpujas de salvás americansis delen comunicarios con la apencia estada lo volar esponación que audionistra del programa o con el VIVIGET Center del USA al 2003 720-2000 por y TTY) o con diferencia estada del Participa del Indicada Polarios del Indicada Polarios del Participa del Indicada Polarios del Participa del Participa del Indicada Polarios del Participa del Indicada Polarios del Participa del Participa del Indicada Polarios del Participa del Indicada Polarios del Participa de

de Información al 900, 877-4039.

Plara presentar una quispo de discriminación en el programa, el reclamate debe completar un terminativo AD 2027, Formalismo de queja en reclamate debe completar un terminativo AD 2027, Formalismo de queja en completar de completar de la completa del la completa del completa del la completa

come postal:
U.S. Department of Agriculture
Office of the Assistant Societary for Civil Rights
1403 Independence Assistant, SW
Washington, D.C. 20250-9410; e'

fax: (833) 256-1665 o' (902) 690-7442;

program intakelhusda gov. Esta institución ofrece igualdad de oportunidades

Africa complementario al formationi AC ACC AC Revisado Alto 2014

Kansas State University is an affirmative-action, equal-opportunity employer.

K-State Research and Extension programs and materials are open to all, without regard for race, color, national origin, sex, gender, gender identity, religion, age, height, weight, disability, political beliefs, sexual orientation, marital status, family status, or veteran status.



Family & Consumer Sciences



Family Meals

Nutrition and Skills to Get You Started

Monique Koerner, Family and Community Wellness Agent Cottonwood Extension District

Tristen Cope, Family and Youth Development Agent Chisholm Trail Extension District






Daily Food Checklist

Food group	2 year olds	3 year olds	4 and 5 year olds	What counts as:
Fruits Focus on whole fruits	1 cup	1 – 1½ cups	1 – 1½ cups	1/2 cup of fruit? 1/2 cup mashed, sliced, or chopped fruit 1/2 cup 100% fruit juice 1/2 small banana 4-5 large strawberries
Vegetables Vary your veggies	1 cup	1 – 1½ cups	1½ – 2 cups	1/2 cup of veggies? 1/2 cup mashed, sliced, or chopped vegetables 1 cup raw leafy greens 1/2 cup vegetable juice 1 small ear of corn
Grains Make half your grains whole grains	3 ounces	3 – 5 ounces	4 – 5 ounces	1 ounce of grains? 1 slice bread 1 cup ready-to-eat cereal flakes ½ cup cooked oatmeal, rice, or pasta 1 tortilla (6" across)
Protein Foods Vary your protein routine	2 ounces	2 - 4 ounces	3 – 5 ounces	1 ounce of protein foods? 1 ounce cooked meat, poultry, or seafood 1 egg 1 Tablespoon peanut butter 4 cup cooked beans or peas (kidney, pinto, lentils)
Dairy Choose low-fat or fat-free milk or yogurt	2 cups	2 – 2½ cups	2½ cups	1/2 cup of dairy? 1/2 cup milk 4 ounces yogurt 3/4 ounce cheese




Building a Healthy Plate






Fruits






Vegetables






Protein



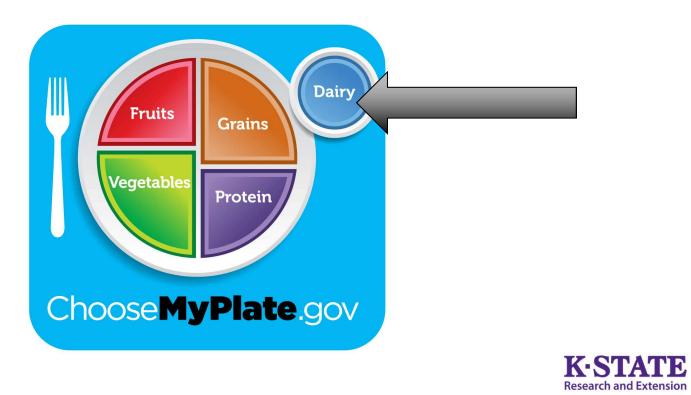


Grains





Dairy



Division of Responsibilities (Infants)

Parent's Job

What

Children's Job

How much





Division of Responsibilities (Infants and starting solids)

Parent's Job

- What
- Becoming responsible for when and where the child is fed

Children's Job

- How much
- Whether to eat the foods offered by the parent



Division of Responsibilities (Toddlers through Adolescents)

Parent's Job

- What
- Where
- When

Children's Job

- How much
- Whether to eat the foods offered by the parent



Picky Eaters

Phrases that HINDER

INSTEAD OF ...

Eat that for me.

If you do not eat one more bite, I will be mad.

Phrases like these teach your child to eat for your approval and love. This can lead your child to have unhealthy behaviors, attitudes, and beliefs about food and about themselves.

INSTEAD OF ...

You're such a big girl; you finished all your peas. Jenny, look at your sister. She ate all of her bananas. You have to take one more bite before you leave the table.

Phrases like these teach your child to ignore fullness. It is better for kids to stop eating when full or satisfied than when all of the food has been eaten.

INSTEAD OF ...

See, that didn't taste so bad, did it?

This implies to your child that he or she was wrong to refuse the food. This can lead to unhealthy attitudes about food or self.

INSTEAD OF ...

No dessert until you eat your vegetables. Stop crying and I will give you a cookie.

Offering some foods, like dessert, in reward for finishing others, like vegetables, makes some foods seem better than others. Getting a food treat when upset teaches your child to eat to feel better. This can lead to overeating.

Phrases that HELP

TRY ...

This is kiwi fruit; it's sweet like a strawberry. These radishes are very crunchy!

Phrases like these help to point out the sensory qualities of food. They encourage your child to try new foods.

TRY ...

Is your stomach telling you that you're full? Is your stomach still making its hungry growling noise? Has your tummy had enough?

Phrases like these help your child to recognize when he or she is full. This can prevent overeating.

TRY ...

Do you like that? Which one is your favorite? Everybody likes different foods, don't they?

Phrases like these make your child feel like he or she is making the choices. It also shifts the focus toward the taste of food rather than who was right.

TRY ...

We can try these vegetables again another time. Next time would you like to try them raw instead of cooked?

I am sorry you are sad. Come here and let me give you a big hug.

Reward your child with attention and kind words. Comfort him or her with hugs and talks. Show love by spending time and having fun together.



Benefits of Family Meals

- Better academic performance
- Higher self-esteem
- Greater sense of resilience
- Lower risk of substance abuse
- Lower risk of depression
- Healthier eating patterns in young adults
- Increased vocabulary in preschoolers





Tips for Planning Family Meals

- Keep it simple
- Family Involvement
- Make it FUN
- Screen Free Time







Kids in the Kitchen!

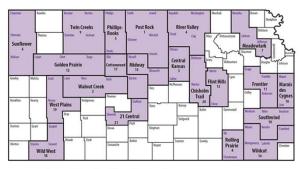
- Wipe tables
- Put things in the trash
- Help "read" the cookbook
- Rinse vegetables or fruits
- Describe cooking terms
- Name and count foods
- Peel or squeeze fruits
- Set the table

- Stir ingredients
- Knead and shape dough
- Help measure and add ingredients
- Cut soft fruits with a butter knife
- Clean up the table



Be a Healthy Role Model







Family & Consumer Sciences





Additional Resources

- Ellyn Satter Institute
- Family Conversation Jar
- MyPlate Grocery List
- MyPlate Menu
- MyPlate Kitchen Recipes
- MyPlate Weekly Calendar
- Phrases that Help and Hinder
- The Family Dinner Project





Questions?



Thank you!





Email: tcope@ksu.edu
Phone: 620-382-2325



Monique Koerner, IBCLC-RLC
Family and Community Wellness
Extension Agent
Cottonwood Extension District
Email: moniquek@ksu.edu

Phone: 785-628-9430



THANK YOU FOR ATTENDING!



Please take a few seconds to complete our Living Well Wednesday Survey.

Scan the QR code with your camera phone or follow this link:

https://bit.ly/3vW5kKj

Recordings of presentations and handouts will be posted on our Living Well Wednesday website.

www.ksre.k-state.edu/fcs/livingwellwed/

Find your local Extension Office at ksre.kstate.edu



